HIGHLIGHTS OF PRESCRIBING INFORMATION

These highlights do not include all the information needed to use PLEGRIDY[®] safely and effectively. See full prescribing information for PLEGRIDY.

PLEGRIDY (peginterferon beta-1a) injection, for subcutaneous or intramuscular use

Initial U.S. Approval: 2014

-RECENT MAJOR CHANGES -

Warnings and Precautions (5.8)

7/2023

INDICATIONS AND USAGE

PLEGRIDY is an interferon beta indicated for the treatment of relapsing forms of multiple sclerosis (MS), to include clinically isolated syndrome, relapsing-remitting disease, and active secondary progressive disease, in adults (1)

DOSAGE AND ADMINISTRATION -

- For subcutaneous or intramuscular use only (2.1)
- Recommended dose: 125 micrograms every 14 days (2.1)
- PLEGRIDY dose should be titrated, starting with 63 micrograms on day 1, 94 micrograms on day 15, and 125 micrograms (full dose) on day 29 (2.1)
- A healthcare professional should train patients in the proper technique for self-administering subcutaneous injections using the prefilled pen or syringe or intramuscular injections using the prefilled syringe (2.2)
- Analgesics and/or antipyretics on treatment days may help ameliorate flu-like symptoms (2.3)

DOSAGE FORMS AND STRENGTHS -

Subcutaneous Administration:

- Injection: 125 mcg/0.5 mL in a single-dose prefilled pen or single-dose prefilled syringe (3)
- Injection: 63 mcg/0.5 mL in a single-dose prefilled pen or single-dose prefilled syringe (3)
- Injection: 94 mcg/0.5 mL in a single-dose prefilled pen or single-dose prefilled syringe (3)
- Intramuscular Administration:
- Injection: 125 mcg/0.5 mL solution in a single-dose prefilled syringe (3)

-CONTRAINDICATIONS

History of hypersensitivity to natural or recombinant interferon beta or peginterferon, or any other component of PLEGRIDY (4)

WARNINGS AND PRECAUTIONS

- Hepatic injury: monitor liver function tests; monitor patients for signs and symptoms of hepatic injury; consider discontinuation of PLEGRIDY if hepatic injury occurs (5.1)
- Depression and suicide: advise patients to report immediately any symptom of depression or suicidal ideation to their healthcare provider: consider discontinuation of PLEGRIDY if depression occurs (5.2)
- Anaphylaxis and other allergic reactions: Discontinue PLEGRIDY if a serious allergic reaction occurs (5.3)
- Injection site reactions: Do not administer PLEGRIDY into affected area until fully healed; if multiple lesions occur, change injection site or discontinue PLEGRIDY until healing of skin lesions (5.4)
- Congestive heart failure: monitor patients with pre-existing significant cardiac disease for worsening of cardiac symptoms (5.5)
- Decreased peripheral blood counts: monitor complete blood counts (5.6)
- Thrombotic Microangiopathy: Cases of thrombotic microangiopathy have been reported with interferon beta products. Discontinue PLEGRIDY if clinical symptoms and laboratory findings consistent with TMA occur (5.7)
- Pulmonary Arterial Hypertension: Cases of pulmonary arterial hypertension (PAH) have been reported in patients treated with interferon beta products, including PLEGRIDY. Discontinue PLEGRIDY if PAH is diagnosed (5.8)
- Autoimmune disorders: consider discontinuation of PLEGRIDY if a new autoimmune disorder occurs (5.9)

-ADVERSE REACTIONS-

The most common adverse reactions in clinical trials of subcutaneous PLEGRIDY (incidence ≥10% and at least 2% more frequent on PLEGRIDY than on placebo) were injection site erythema, influenza-like illness, pyrexia, headache, myalgia, chills, injection site pain, asthenia, injection site pruritus, and arthralgia (6.1)

To report SUSPECTED ADVERSE REACTIONS, contact Biogen at 1-800-456-2255 or FDA at 1-800-FDA-1088 or http://www.fda.gov/medwatch.

USE IN SPECIFIC POPULATIONS -

- Pregnancy: Epidemiological data do not suggest a clear relationship between interferon beta use and major congenital malformations, but interferon beta may cause fetal harm based on animal data (8.1)
- Severe Renal Impairment: monitor for adverse reactions (8.6)

See 17 for PATIENT COUNSELING INFORMATION and Medication Guide

Revised: 7/2023

FULL PRESCRIBING INFORMATION: CONTENTS*

- INDICATIONS AND USAGE
- **DOSAGE AND ADMINISTRATION** 2
 - 2.1 Dosing Information
 - Important Administration Instructions (All Dosage Forms) 2.2
 - 2.3 Premedication for Flu-like Symptoms
 - **DOSAGE FORMS AND STRENGTHS**

CONTRAINDICATIONS

WARNINGS AND PRECAUTIONS 5

5.1 Hepatic Injury

3

- 5.2 Depression and Suicide
- Anaphylaxis and Other Allergic Reactions 5.3
- Injection Site Reactions Including Necrosis 5.4
- 5.5 **Congestive Heart Failure**
- 5.6 Decreased Peripheral Blood Counts
- Thrombotic Microangiopathy 5.7
- 5.8 Pulmonary Arterial Hypertension
- 5.9 Autoimmune Disorders
- 5.10 Seizures

ADVERSE REACTIONS 6

- 6.1 Clinical Trials Experience
 - Immunogenicity 6.2
 - 6.3 Postmarketing Experience

USE IN SPECIFIC POPULATIONS 8

- Pregnancy 8.1
- Lactation 8.2
- 8.4 Pediatric Use
- Geriatric Use 8.5
- 8.6 Renal Impairment
- DESCRIPTION 11
- **CLINICAL PHARMACOLOGY** 12
 - 12.1 Mechanism of Action
 - 12.2 Pharmacodynamics
- 12.3 Pharmacokinetics
- NONCLINICAL TOXICOLOGY 13
- 13.1 Carcinogenesis, Mutagenesis, Impairment of Fertility **CLINICAL STUDIES** 14

- HOW SUPPLIED/STORAGE AND HANDLING 16 16.1 How Supplied
 - 16.2 Storage and Handling
- PATIENT COUNSELING INFORMATION 17

*Sections or subsections omitted from the full prescribing information are not listed.

FULL PRESCRIBING INFORMATION

1 INDICATIONS AND USAGE

PLEGRIDY is indicated for the treatment of relapsing forms of multiple sclerosis (MS), to include clinically isolated syndrome, relapsing-remitting disease, and active secondary progressive disease, in adults.

2 DOSAGE AND ADMINISTRATION

2.1 Dosing Information

PLEGRIDY may only be administered subcutaneously (SC) or intramuscularly (IM).

Recommended Maintenance Dosage

After initial titration (see Table 1 and Table 2), the recommended dosage of PLEGRIDY is 125 micrograms injected every 14 days.

For subcutaneous injection:

Patients may rotate injection sites between the abdomen, back of the upper arm, or thigh.

For intramuscular injection:

Patients may rotate injection sites between the left and right thighs.

Treatment Initiation

Dose titration at the initiation of treatment may help to ameliorate flu-like symptoms that can occur at treatment initiation with interferons. Prophylactic and concurrent use of analgesics and/or antipyretics may prevent or ameliorate flu-like symptoms sometimes experienced during treatment with PLEGRIDY.

Switching between the subcutaneous and intramuscular routes of administration and vice versa has not been studied. It is not expected that dose titration should be repeated to ameliorate flulike symptoms if switching between subcutaneous and intramuscular routes of administration, or vice versa based upon bioequivalence demonstrated between the two routes of administration.

Subcutaneous Administration of PLEGRIDY

Patients using PLEGRIDY for the first time should start treatment with 63 micrograms on day 1. On day 15 (14 days later), the dose is increased to 94 micrograms, reaching the full dose of 125 micrograms on day 29 (after another 14 days). Patients continue with the full dose (125 micrograms) every 14 days thereafter (see

Table 1). A PLEGRIDY Starter Pack is available containing two prefilled pens or syringes: 63 micrograms (dose 1) and 94 micrograms (dose 2).

Dose	Time ^a	Amount (micrograms)	Color of Pen or Syringe Label
Dose 1	On day 1	63	Orange
Dose 2	On day 15	94	Blue
Dose 3	On day 29 and every 14 days thereafter	125 (full dose)	Grey

 Table 1:
 Schedule for Subcutaneous Dose Titration

^a Dosed every 14 days

Intramuscular Administration of PLEGRIDY

For patients using PLEGRIDY injected intramuscularly for the first time, PLEGRIDY should be titrated using the PLEGRIDY Titration Kit designed for use with the prefilled syringe. The PLEGRIDY Titration Kit is supplied separately and contains two titration devices to be used only with PLEGRIDY prefilled syringes for intramuscular use.

Patients should start treatment with 63 micrograms (yellow clip) on day 1. On day 15 (14 days later), the dose is increased to 94 micrograms (purple clip), reaching the full dose of 125 micrograms on day 29 (after another 14 days). Patients continue with the full dose (125 micrograms) every 14 days thereafter (see Table 2).

Table 2:Schedule for Intramuscular Dose Titration

Dose	Time ^a	Amount (micrograms)	Titration Clip
Dose 1	On day 1	63	Yellow
Dose 2	On day 15	94	Purple
Dose 3	On day 29 and every 14 days thereafter	125 (full dose)	No Clips Needed

^a Dosed every 14 days

2.2 Important Administration Instructions (All Dosage Forms)

Healthcare professionals should train patients in the proper technique for self-administering subcutaneous injections using the prefilled pen or syringe or intramuscular injections using the prefilled syringe. Parenteral drug products should be inspected visually for particulate matter and discoloration prior to administration. Advise patients and caregivers to rotate injection sites with

each administration to minimize the likelihood of severe injection site reactions, including necrosis or localized infection [see Warnings and Precautions (5.4)].

Once removed from the refrigerator, PLEGRIDY should be allowed to warm to room temperature (about 30 minutes) prior to injection. Do not use external heat sources such as hot water to warm PLEGRIDY.

Each PLEGRIDY pen and syringe for subcutaneous injection is provided with the needle preattached. PLEGRIDY prefilled syringe for intramuscular injection is supplied as a prefilled syringe with a separate needle. Both intramuscular and subcutaneous prefilled syringes and subcutaneously administered prefilled pens are for one-time use in one patient only and should be discarded after use.

2.3 Premedication for Flu-like Symptoms

Prophylactic and concurrent use of analgesics and/or antipyretics may prevent or ameliorate flulike symptoms sometimes experienced during treatment with PLEGRIDY.

3 DOSAGE FORMS AND STRENGTHS

PLEGRIDY is a clear to slightly opalescent and colorless to slightly yellow solution.

Subcutaneous Administration:

- Injection: 125 mcg/0.5 mL in a single-dose prefilled pen or single-dose prefilled syringe
- Injection: 63 mcg/0.5 mL in a single-dose prefilled pen or a single-dose prefilled syringe
- Injection: 94 mcg/0.5 mL in a single-dose prefilled pen or a single-dose prefilled syringe

Intramuscular Administration:

• Injection: 125 mcg/0.5 mL in a single-dose prefilled syringe

4 CONTRAINDICATIONS

PLEGRIDY is contraindicated in patients with a history of hypersensitivity to natural or recombinant interferon beta or peginterferon, or any other component of PLEGRIDY [see Warnings and Precautions (5.3)].

5 WARNINGS AND PRECAUTIONS

5.1 Hepatic Injury

Severe hepatic injury, including hepatitis, autoimmune hepatitis, and rare cases of severe hepatic failure, have been reported with interferon beta. Asymptomatic elevation of hepatic transaminases has also been reported, and in some patients has recurred upon rechallenge with interferon beta.

Elevations in hepatic enzymes and hepatic injury have been observed with the use of PLEGRIDY in clinical studies. The incidence of increases in hepatic transaminases was greater in patients taking PLEGRIDY than in those taking placebo. The incidence of elevations of alanine aminotransferase above 5 times the upper limit of normal was 1% in placebo-treated patients and 2% in PLEGRIDY-treated patients. The incidence of elevations of aspartate aminotransferase above 5 times the upper limit of normal was less than 1% in placebo-treated patients and less than 1% in PLEGRIDY-treated patients. Elevations of serum hepatic transaminases combined with elevated bilirubin occurred in 2 patients. Both cases resolved following discontinuation of PLEGRIDY.

Cases of noninfectious hepatitis have been reported in the postmarketing setting with use of PLEGRIDY.

Monitor patients for signs and symptoms of hepatic injury.

5.2 Depression and Suicide

Depression, suicidal ideation, and suicide occur more frequently in patients receiving interferon beta than in patients receiving placebo.

In clinical studies, the overall incidence of adverse events related to depression and suicidal ideation in multiple sclerosis patients was 8% in both the PLEGRIDY and placebo groups. The incidence of serious events related to depression and suicidal ideation was similar and less than 1% in both groups.

Advise patients to report immediately any symptom of depression or suicidal ideation to their healthcare provider. If a patient develops depression or other severe psychiatric symptoms, consider stopping treatment with PLEGRIDY.

5.3 Anaphylaxis and Other Allergic Reactions

Serious allergic reactions are rare complications of treatment with interferon beta; anaphylaxis has been reported with use of PLEGRIDY in the postmarketing setting.

Less than 1% of PLEGRIDY-treated patients experienced a serious allergic reaction such as angioedema or urticaria. Those who did have serious allergic reactions recovered promptly after treatment with antihistamines or corticosteroids. Discontinue PLEGRIDY if a serious allergic reaction occurs.

The protective rubber cover of the PLEGRIDY prefilled syringe for intramuscular administration contains natural rubber latex which may cause allergic reactions and should not be handled by latex-sensitive individuals. The safe use of PLEGRIDY prefilled syringe in latex-sensitive individuals has not been studied.

5.4 Injection Site Reactions Including Necrosis

Injection site reactions, including injection site necrosis, can occur with the use of interferon beta, including PLEGRIDY.

In clinical studies of subcutaneous PLEGRIDY, the incidence of injection site reactions (e.g., injection site erythema, pain, pruritus, or edema) was 66% in the PLEGRIDY group and 11% in the placebo group; the incidence of severe injection site reactions was 3% in the PLEGRIDY group and 0% in the placebo group. One patient out of 1468 patients who received PLEGRIDY in clinical studies experienced injection site necrosis. The injury resolved with standard medical treatment.

In Study 3, which compared single doses of intramuscular and subcutaneous PLEGRIDY [see Adverse Reactions (6.1)], the incidence of injection site reactions (e.g., injection site erythema, pain, pruritus, or edema) was 14% in the intramuscular PLEGRIDY group and 32% in the subcutaneous PLEGRIDY group.

Injection site abscesses and cellulitis have been reported in the postmarketing setting with use of interferon beta. Some cases required treatment with hospitalization for surgical drainage and intravenous antibiotics.

Periodically evaluate patient understanding and use of aseptic self-injection techniques and procedures, particularly if injection site necrosis has occurred.

Decisions to discontinue therapy following necrosis at a single injection site should be based on the extent of the necrosis. For patients who continue therapy with PLEGRIDY after injection site necrosis has occurred, avoid administration of PLEGRIDY near the affected area until it is fully healed. If multiple lesions occur, change injection site or discontinue PLEGRIDY until healing occurs.

5.5 Congestive Heart Failure

Congestive heart failure, cardiomyopathy, and cardiomyopathy with congestive heart failure occur in patients receiving interferon beta.

In clinical studies, the incidence of cardiovascular events was 7% in both PLEGRIDY and placebo treatment groups. No serious cardiovascular events were reported in the PLEGRIDY group.

Monitor patients with significant cardiac disease for worsening of their cardiac condition during initiation and continuation of treatment with PLEGRIDY.

5.6 Decreased Peripheral Blood Counts

Interferon beta can cause decreased peripheral blood counts in all cell lines, including rare instances of pancytopenia and severe thrombocytopenia.

In clinical studies, decreases in white blood cell counts below $3.0 \ge 10^9$ /L occurred in 7% of patients receiving PLEGRIDY and in 1% receiving placebo. There is no apparent association between decreases in white blood cell counts and an increased risk of infections or serious infections. The incidence of clinically significant decreases in lymphocyte counts (below $0.5 \ge 10^9$ /L), neutrophil counts (below $1.0 \ge 10^9$ /L), and platelet counts (below $100 \ge 10^9$ /L) were all less than 1% and similar in both placebo and PLEGRIDY groups. Two serious cases were reported in patients treated with PLEGRIDY: one patient (less than 1%) experienced severe thrombocytopenia (defined as a platelet count less than or equal to $10 \ge 10^9$ /L), and another patient (less than 1%) experienced severe neutropenia (defined as a neutrophil count less than or equal to $10 \ge 10^9$ /L).

equal to $0.5 \ge 10^{9}$ /L). In both patients, cell counts recovered after discontinuation of PLEGRIDY. Compared to placebo, there were no significant differences in red blood cell counts in patients treated with PLEGRIDY.

Monitor patients for infections, bleeding, and symptoms of anemia. Monitor complete blood cell counts, differential white blood cell counts, and platelet counts during treatment with PLEGRIDY. Patients with myelosuppression may require more intensive monitoring of blood cell counts.

5.7 Thrombotic Microangiopathy

Cases of thrombotic microangiopathy (TMA), including thrombotic thrombocytopenic purpura and hemolytic uremic syndrome, some fatal, have been reported with interferon beta products. Cases have been reported several weeks to years after starting interferon beta products. Discontinue PLEGRIDY if clinical symptoms and laboratory findings consistent with TMA occur, and manage as clinically indicated.

5.8 Pulmonary Arterial Hypertension

Cases of pulmonary arterial hypertension (PAH) have been reported in patients treated with interferon beta products, including PLEGRIDY. PAH has occurred in patients treated with interferon beta products in the absence of other contributory factors. Many of the reported cases required hospitalization, including one case with interferon beta in which the patient underwent a lung transplant. PAH has developed at various time points after initiating therapy with interferon beta products and may occur several years after starting treatment.

Patients who develop unexplained symptoms (e.g., dyspnea, new or increasing fatigue) should be assessed for PAH. If alternative etiologies have been ruled out and a diagnosis of PAH is confirmed, discontinue treatment and manage as clinically indicated.

5.9 Autoimmune Disorders

Autoimmune disorders of multiple target organs including idiopathic thrombocytopenia, hyperand hypothyroidism, and autoimmune hepatitis have been reported with interferon beta.

In clinical studies, the incidence of autoimmune disorders was less than 1% in both PLEGRIDY and placebo treatment groups.

If patients develop a new autoimmune disorder, consider stopping PLEGRIDY.

5.10 Seizures

Seizures are associated with the use of interferon beta.

The incidence of seizures in multiple sclerosis clinical studies was less than 1% in patients receiving PLEGRIDY and placebo.

Exercise caution when administering PLEGRIDY to patients with a seizure disorder.

6 ADVERSE REACTIONS

The following serious adverse reactions are discussed in more detail in other sections of labeling:

- Hepatic Injury [see Warnings and Precautions (5.1)]
- Depression and Suicide [see Warnings and Precautions (5.2)]
- Anaphylaxis and Other Allergic Reactions [see Warnings and Precautions (5.3)]
- Injection Site Reactions Including Necrosis [see Warnings and Precautions (5.4)]
- Congestive Heart Failure [see Warnings and Precautions (Section 5.5)]
- Decreased Peripheral Blood Counts [see Warnings and Precautions (5.6)]
- Thrombotic Microangiopathy [see Warnings and Precautions (5.7)]
- Pulmonary Arterial Hypertension [see Warnings and Precautions (5.8)]
- Autoimmune Disorders [see Warnings and Precautions (5.9)]
- Seizures [see Warnings and Precautions (5.10)]

6.1 Clinical Trials Experience

Because clinical trials are conducted under widely varying conditions, adverse reaction rates observed in the clinical trials of PLEGRIDY cannot be directly compared to rates in clinical trials of other drugs and may not reflect the rates observed in practice.

PLEGRIDY Via Subcutaneous Administration

In clinical studies (Study 1 and Study 2), a total of 1468 patients with relapsing multiple sclerosis received PLEGRIDY by subcutaneous injection for up to 177 weeks (41 months), with an overall exposure equivalent to 1932 person-years. A total of 1093 patients received at least 1 year, and 415 patients at least 2 years of treatment with PLEGRIDY. A total of 512 and 500 patients, respectively, received PLEGRIDY 125 micrograms every 14 days or every 28 days during the placebo-controlled phase of Study 1 (year 1). The experience in year 2 of Study 1 and in the 2-year safety extension study (Study 2) was consistent with the experience in the 1-year placebo-controlled phase of Study 1.

In the placebo-controlled phase of Study 1, the most common adverse drug reactions for PLEGRIDY 125 micrograms subcutaneously every 14 days were injection site erythema, influenza-like illness, pyrexia, headache, myalgia, chills, injection site pain, asthenia, injection site pruritus, and arthralgia (all had incidence more than 10% and at least 2% more than placebo). The most commonly reported adverse event leading to discontinuation in patients treated with PLEGRIDY 125 micrograms subcutaneously every 14 days was influenza-like illness (in less than 1% of patients).

Table 3 summarizes adverse reactions reported over 48 weeks from patients treated in the placebo-controlled phase of Study 1 who received subcutaneous PLEGRIDY 125 micrograms (n=512), or placebo (n=500), every 14 days.

	PLEGRIDY	Placebo
	(N=512)	(N=500)
	%	%
Nervous System Disorders		
Headache	44	33
Gastrointestinal Disorders		
Nausea	9	6
Vomiting	5	2
Musculoskeletal and Connective Tissue Disorders		
Myalgia	19	6
Arthralgia	11	7
General Disorders and Administration Site Conditions		
Injection site erythema	62	7
Influenza like illness	47	13
Pyrexia	45	15
Chills	17	5
Injection site pain	15	3
Asthenia	13	8
Injection site pruritus	13	1
Hyperthermia	4	1
Pain	5	3
Injection site edema	3	0
Injection site warmth	3	0
Injection site hematoma	3	1
Injection site rash	2	0
Investigations		
Body temperature increased	6	3
Alanine aminotransferase increased	6	3
Aspartate aminotransferase increased	4	2
Gamma-glutamyl-transferase increased	3	1
Skin and Subcutaneous Tissue Disorder		
Pruritus	4	1

Table 3:Adverse Reactions in the 48-Week Placebo-Controlled Phase of Study 1 with
an Incidence 2% Higher for PLEGRIDY Than for Placebo

Flu-Like Symptoms

Influenza-like illness was experienced by 47% of patients receiving PLEGRIDY 125 micrograms every 14 days and 13% of patients receiving placebo. Fewer than 1% of PLEGRIDY-treated patients in Study 1 discontinued treatment due to flu-like symptoms.

Comparison Between Subcutaneous and Intramuscular Administration

An open-label, crossover study analyzed findings from 130 healthy volunteers to assess the bioequivalence of single doses of 125 micrograms of PLEGRIDY administered as a subcutaneous and intramuscular injection (Study 3).

The most commonly reported adverse reactions (with >10% incidence in either arm) across both treatment periods were chills (36% in IM vs 27% in SC), pain (22% in IM vs 14% in SC), headache (36% in IM vs 41% in SC), injection site pain (11% in IM vs 15% in SC), and injection site erythema (2% in IM vs 25% in SC). Overall, injection site reactions were reported in 14% via IM route as compared to 32% via SC route.

6.2 Immunogenicity

As with all therapeutic proteins, there is a potential for immunogenicity.

The detection of antibody formation is highly dependent on the sensitivity and specificity of the assay. Additionally, the observed incidence of antibody (including neutralizing antibody) positivity in an assay may be influenced by several factors including assay methodology, sample handling, timing of sample collection, concomitant medications, and underlying disease. For these reasons, comparison of the incidence of antibodies in the studies described below with the incidence of antibodies in other studies or to other interferon beta-1a products may be misleading.

In Study 1, fewer than 1% of patients treated with PLEGRIDY SC every 14 days for 1 year developed neutralizing antibodies. Approximately 7% of PLEGRIDY SC-treated patients developed antibodies to the polyethylene glycol moiety.

No formal studies have been conducted with regards to immunogenicity of the intramuscular route of administration of PLEGRIDY.

6.3 **Postmarketing Experience**

The following adverse reactions have been identified during post-approval use of PLEGRIDY. Because these reactions are reported voluntarily from a population of uncertain size, it is not always possible to reliably estimate their frequency or establish a causal relationship to drug exposure.

Anaphylactic reactions

In post marketing experience, serious hypersensitivity reactions, including cases of anaphylaxis, have been reported following PLEGRIDY administration [see Warnings and Precautions (5.3)].

Hepatic injury

In post marketing experience, noninfectious hepatitis (including serious hepatitis) cases have been reported following PLEGRIDY administration [*see Warnings and Precautions* (5.1)].

Pulmonary Arterial Hypertension

In postmarketing experience, pulmonary arterial hypertension has been reported following PLEGRIDY administration [see Warnings and Precautions (5.8)].

8 USE IN SPECIFIC POPULATIONS

8.1 Pregnancy

Risk Summary

Data from a large population-based cohort study, as well as other published studies over several decades, have not identified a drug-associated risk of major birth defects with the use of interferon beta products during early pregnancy. Findings regarding a potential risk for low birth weight or miscarriage with the use of interferon beta products in pregnancy have been inconsistent (*see Data*). In a study in pregnant monkeys, administration of interferon beta during pregnancy resulted in an increased rate of abortion (*see Data*).

In the U.S. general population, the estimated background risk of major birth defects and miscarriage in clinically recognized pregnancies is 2-4% and 15-20%, respectively. The background risk of major birth defects and miscarriage for the indicated population is unknown.

<u>Data</u>

Human Data

The majority of observational studies reporting on pregnancies exposed to interferon beta products did not identify an association between the use of interferon beta products during early pregnancy and an increased risk of major birth defects.

In a population-based cohort study conducted in Finland and Sweden, data were collected from 1996--2014 in Finland and 2005--2014 in Sweden on 2,831 pregnancy outcomes from women with MS. 797 pregnancies were in women exposed to interferon beta only. No evidence was found of an increased risk of major birth defects among women with MS exposed to interferon beta products compared to women with MS that were unexposed to any non-steroid therapy for MS (n=1,647) within the study. No increased risks were observed for miscarriages and ectopic pregnancies, though there were limitations in obtaining complete data capture for these outcomes, making the interpretation of the findings more difficult.

Two small cohort studies that examined pregnancies exposed to interferon beta products (without differentiating between subtypes of interferon beta products) suggested that a decrease in mean birth weight may be associated with interferon beta exposure during pregnancy, but this finding was not confirmed in larger observational studies. Two small studies observed an increased prevalence of miscarriage, although the finding was only statistically significant in one study. Most studies enrolled patients later in pregnancy, which made it difficult to ascertain the true percentage of miscarriages. In one small cohort study, a significantly increased risk of preterm birth following interferon beta exposure during pregnancy was observed.

Animal Data

PLEGRIDY has not been tested for developmental toxicity in pregnant animals. In monkeys given interferon beta by subcutaneous injection every other day during early pregnancy, no adverse effects on embryofetal development were observed. Abortifacient activity was evident following 3 to 5 doses.

8.2 Lactation

Risk Summary

Limited published literature has described the presence of interferon beta-1a products in human milk at low levels. There are no data on the effects of interferon beta-1a on milk production. Therefore, the developmental and health benefits of breastfeeding should be considered along with the mother's clinical need for PLEGRIDY and any potential adverse effects on the breastfed infant from PLEGRIDY or from the underlying maternal condition.

8.4 Pediatric Use

Safety and effectiveness in pediatric patients have not been established.

8.5 Geriatric Use

Clinical studies of PLEGRIDY did not include sufficient numbers of subjects aged 65 and over to determine whether they respond differently from younger subjects. Other reported clinical experience has not identified differences in responses between the elderly and younger patients.

8.6 Renal Impairment

Monitor for adverse reactions due to increased drug exposure in patients with severe renal impairment [*see Clinical Pharmacology* (12.3)].

11 **DESCRIPTION**

Peginterferon beta-1a is a covalent conjugate of recombinant interferon beta-1a (approximate molecular weight [MW] 20,000 daltons) with a single, linear methoxy poly(ethyleneglycol)-O-2-methylpropionaldehyde molecule (approximate MW 20,000 daltons). Interferon beta-1a is produced as a glycosylated protein using genetically-engineered Chinese hamster ovary cells into which the human interferon beta gene has been introduced. The amino acid sequence of recombinant interferon beta-1a is identical to that of the human interferon beta counterpart.

The molecular weight of peginterferon beta-1a is approximately 44,000 daltons, consistent with the mass of the protein, the carbohydrate moieties (approximately 2,500 daltons), and the attached poly(ethylene glycol).

Peginterferon beta-1a 125 mcg contains 125 mcg of interferon beta-1a plus 125 mcg of poly(ethylene glycol). Using the World Health Organization International Standard for interferon beta, peginterferon beta-1a has a specific antiviral activity of approximately 100 million International Units (MIU) per mg of protein as determined using an *in vitro* cytopathic effect assay. Peginterferon beta-1a 125 mcg contains approximately 12 MIU of antiviral activity.

Subcutaneous Administration

PLEGRIDY (peginterferon beta-1a) injection is a sterile, preservative-free solution in a singledose prefilled pen or single-dose prefilled syringe with a 29-gauge, 0.5-inch needle for subcutaneous use. Each prefilled pen or prefilled syringe delivers 0.5 mL. Each 0.5 mL contains 63 mcg, 94 mcg, or 125 mcg of peginterferon beta-1a, and L-arginine HCl (15.8 mg), glacial acetic acid (0.25 mg), polysorbate 20 (0.025 mg), and sodium acetate trihydrate (0.79 mg) in Water for Injection, USP. The pH is approximately 4.8.

Intramuscular Administration

PLEGRIDY (peginterferon beta-1a) injection is a sterile, preservative-free solution in a singledose prefilled syringe with a 23-gauge, 1.25-inch needle for intramuscular use. Each prefilled syringe delivers 0.5 mL. Each 0.5 mL contains 125 mcg of peginterferon beta-1a, and L-arginine HCl (15.8 mg), glacial acetic acid (0.25 mg), polysorbate 20 (0.025 mg), and sodium acetate trihydrate (0.79 mg) in Water for Injection, USP. The pH is approximately 4.8.

12 CLINICAL PHARMACOLOGY

12.1 Mechanism of Action

The mechanism by which PLEGRIDY exerts its effects in patients with multiple sclerosis is unknown.

12.2 Pharmacodynamics

There is no biochemical or physiologic effect known to relate directly to the clinical effect of PLEGRIDY.

12.3 Pharmacokinetics

After single-dose or multiple-dose subcutaneous administration of PLEGRIDY to healthy subjects, serum PLEGRIDY peak concentration (C_{max}) and total exposure over time (area under the curve, or AUC) increased in proportion to doses from 63 to 188 micrograms. PLEGRIDY did not accumulate in the serum after multiple doses of 125 micrograms every 14 days. Pharmacokinetic parameters for PLEGRIDY, including C_{max} and AUC, did not differ significantly between healthy volunteers and multiple sclerosis patients or between single-dose and multiple-dose administrations. However, the coefficient of variation between individual patients for AUC, C_{max} , and half-life was high (41% to 68%, 74% to 89%, and 45% to 93%, respectively).

Absorption

After 125 microgram subcutaneous doses of PLEGRIDY in multiple sclerosis patients, the maximum concentration occurred between 1 and 1.5 days, the mean C_{max} was 280 pg/mL, and the AUC over the 14 day dosing interval was 34.8 ng.hr/mL.

Distribution

In multiple sclerosis patients taking 125 microgram subcutaneous doses of PLEGRIDY every 14 days, the estimated volume of distribution was 481 liters.

Metabolism and Elimination

Clearance mechanisms for PLEGRIDY include catabolism and excretion. The major pathway of elimination is renal. The half-life is approximately 78 hours in multiple sclerosis patients. The mean steady state clearance of PLEGRIDY is approximately 4.1 L/hr. PLEGRIDY is not extensively metabolized in the liver.

The pharmacokinetics of 125 μ g single dose of PLEGRIDY administered subcutaneously and intramuscularly were similar.

Specific Populations

Body weight, gender, and age do not require dosage adjustment.

Renal impairment can increase the C_{max} and AUC for PLEGRIDY. Results of a pharmacokinetic study in patients with mild, moderate, and severe renal impairment (creatinine clearance 50 to 80, 30 to 50, and less than 30 mL/minute, respectively) showed increases above normal for C_{max} of 27%, 26%, and 42%, and for AUC, increases of 30%, 40%, and 53%. The half-life was 53, 49, and 82 hours in patients with mild, moderate, and severe renal impairment, respectively, compared to 54 hours in normal subjects.

In the same study, subjects with end stage renal disease requiring hemodialysis two or three times weekly had AUC and C_{max} of PLEGRIDY values that were similar to those of normal controls. Each hemodialysis session removed approximately 24% of circulating PLEGRIDY from the systemic circulation *[see Use in Specific Populations* (8.6)].

13 NONCLINICAL TOXICOLOGY

13.1 Carcinogenesis, Mutagenesis, Impairment of Fertility

Carcinogenesis

The carcinogenic potential of PLEGRIDY has not been tested in animals.

<u>Mutagenesis</u>

PLEGRIDY was not mutagenic when tested in an *in vitro* bacterial reverse mutation (Ames) test and was not clastogenic in an *in vitro* assay in human lymphocytes.

Impairment of Fertility

In monkeys administered interferon beta by subcutaneous injection over the course of one menstrual cycle, menstrual irregularities, anovulation, and decreased serum progesterone levels were observed. These effects were reversible after discontinuation of drug.

14 CLINICAL STUDIES

The efficacy of PLEGRIDY was demonstrated in the randomized, double-blind, and placebocontrolled phase (year 1) of Study 1. The trial compared clinical and MRI outcomes at 48 weeks in patients who received PLEGRIDY 125 micrograms (n=512) or placebo (n=500) by the subcutaneous route, once every 14 days.

Study 1 enrolled patients who had a baseline Expanded Disability Status Scale (EDSS) score from 0 to 5, who had experienced at least 2 relapses within the previous three years, and had experienced at least 1 relapse in the previous year. The trial excluded patients with progressive forms of multiple sclerosis. The mean age of the study population was 37 years, the mean disease duration was 3.6 years, and the mean EDSS score at baseline was 2.46. The majority of the patients were women (71%).

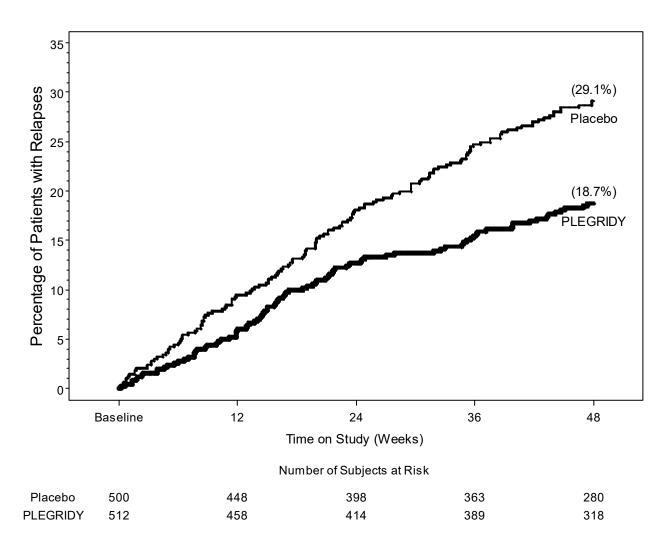
The trial scheduled neurological evaluations at baseline, every 12 weeks, and at the time of a suspected relapse. Brain MRI evaluations were scheduled at baseline, week 24, and week 48.

The primary outcome was the annualized relapse rate over 1 year. Secondary outcomes included the proportion of patients relapsing, number of new or newly enlarging T2 hyperintense lesions, and time to confirmed disability progression. Confirmed disability progression was defined as follows: if the baseline EDSS score was 0, a sustained 12-week increase in EDSS score of 1.5 points was required; if the baseline EDSS score was greater than 0, a sustained 12-week increase in EDSS score of 1 point was required. Table 4 and Figure 1 show the results of Study 1.

Endpoint	PLEGRIDY 125 micrograms every 14 days	Placebo	p-value
Clinical outcomes at 48 weeks	N=512	N=500	
Annualized relapse rate	0.26	0.40	0.0007
Relative reduction	36%		
Proportion of patients with relapses	0.19	0.29	0.0003
Relative risk reduction	39%		
Proportion of patients with disability progression	0.07	0.11	0.0383
Relative risk reduction	38%		
MRI outcomes at 48 weeks	N=457	N=476	
Mean number of new or newly enlarging T2 hyperintense lesions	3.6	10.9	< 0.0001
Relative reduction	67%		
Mean number of Gd enhancing lesions	0.2	1.4	< 0.0001
Relative reduction	86%		

Table 4: Clinical and MRI Results of Study 1

Figure 1: Time to first relapse



PLEGRIDY 125 mcg every 14 days (n=512) versus placebo (n=500) Hazard Ratio (95% CI)=0.61(0.47, 0.80), p=0.0003

16 HOW SUPPLIED/STORAGE AND HANDLING

16.1 How Supplied

PLEGRIDY (peginterferon beta-1a) injection is a sterile, preservative-free, clear to slightly opalescent and colorless to slightly yellow solution supplied as a 0.5 mL single-dose prefilled pen or a 0.5 mL single-dose prefilled syringe.

Subcutaneous Administration

PLEGRIDY (peginterferon beta-1a) injection for subcutaneous use is supplied as a single-dose prefilled pen or single-dose prefilled syringe with a rubber stopper and a 29-gauge, 0.5-inch staked needle with a rigid needle shield in the following packaging configurations:

- Carton containing two-125 mcg/0.5 mL single-dose prefilled pens of PLEGRIDY (NDC 64406-011-01).
- Starter Pack carton containing two single-dose prefilled pens; dose 1 provides 63 mcg/0.5 mL of PLEGRIDY and dose 2 provides 94 mcg/0.5 mL of PLEGRIDY (NDC 64406-012-01).
- Carton containing two-125 mcg/0.5 mL single-dose prefilled syringes of PLEGRIDY (NDC 64406-015-01).
- Starter Pack carton containing two single-dose prefilled syringes; dose 1 provides 63 mcg/0.5 mL of PLEGRIDY, and dose 2 provides 94 mcg/0.5 mL of PLEGRIDY (NDC 64406-016-01).

Intramuscular Administration

PLEGRIDY (peginterferon beta-1a) injection for intramuscular use is supplied as a single-dose prefilled syringe with a rubber stopper and a 23-gauge, 1.25-inch staked needle provided separately with the syringe in the following packaging configurations:

- Carton containing two-125 mcg/0.5 mL single-dose prefilled syringes of PLEGRIDY (NDC 64406-017-01).
- The PLEGRIDY Titration Kit must be prescribed and dispensed separately for treatment initiation. The Titration Kit contains two titration clips: The yellow clip (for dose 1) allows a delivered dose of 63 mcg of PLEGRIDY, and the purple clip (for dose 2) allows a delivered dose of 94 mcg of PLEGRIDY.

16.2 Storage and Handling

Store PLEGRIDY prefilled pens and prefilled syringes in a refrigerator between $2^{\circ}C$ to $8^{\circ}C$ ($36^{\circ}F$ to $46^{\circ}F$) in the closed original carton to protect from light until ready for injection. Do not freeze. Discard if frozen.

If refrigeration is unavailable, PLEGRIDY may be stored at room temperature up to 25°C (77°F) for a period up to 30 days, protected from light. PLEGRIDY can be removed from, and returned to, a refrigerator if necessary. The total combined time out of refrigeration should not exceed 30 days.

PLEGRIDY prefilled syringe for intramuscular administration contains natural rubber latex which may cause allergic reactions.

Dispose in a sharps-bin container or other hard plastic or metal sealable container. Always follow local regulations for disposal.

17 PATIENT COUNSELING INFORMATION

Advise the patient to read the FDA-approved patient labeling (Medication Guide and Instructions for Use).

Instructions for Self-Injection Technique and Procedures

Provide appropriate instruction for methods of self-injection, including careful review of the PLEGRIDY Medication Guide and Instructions for Use. Instruct patients in the use of aseptic technique when administering PLEGRIDY.

Inform patients that a healthcare provider should show them or their caregiver how to prepare to inject PLEGRIDY before administering the first dose. Tell patients not to re-use needles or syringes, and instruct patients on safe disposal procedures. Inform patients to dispose of used needles and syringes in a puncture-resistant container, and instruct patients regarding safe disposal of full containers.

Advise patients:

- to rotate areas of injection with each dose to minimize the likelihood of injection site reactions [see Warnings and Precautions (5.4)]. For subcutaneous administration, the usual injection sites are the abdomen, back of the upper arm, and thigh. For intramuscular administration, alternate injections between the left and right thigh.
- NOT to inject into an area of the body where the skin is irritated, reddened, bruised, infected, or scarred in any way
- to check the injection site after 2 hours for redness, swelling, and tenderness
- to contact their healthcare professional if they have a skin reaction and it does not clear up in a few days

Pregnancy

Advise patients to notify their healthcare provider if they become pregnant during treatment or plan to become pregnant [see Use in Specific Populations (8.1)].

Liver Disease

Advise patients that severe hepatic injury, including rare cases of hepatic failure, has been reported during the use of interferon beta. Advise patients of symptoms of hepatic dysfunction, and instruct patients to report them immediately to their physician [see Warnings and *Precautions* (5.1)].

Depression and Suicide

Advise patients that depression, suicidal ideation, and suicide have been reported with the use of interferon beta. Instruct patients to report symptoms of depression or thoughts of suicide to their physician immediately [see Warnings and Precautions (5.2)].

Anaphylaxis and Other Allergic Reactions

Advise patients of the symptoms of allergic reactions and anaphylaxis, and instruct patients to seek immediate medical attention if these symptoms occur. Inform latex-sensitive patients that

the PLEGRIDY prefilled syringe for intramuscular administration contains natural rubber latex *[see Warnings and Precautions* (5.3)].

Injection Site Reactions Including Necrosis

Advise patients that injection site reactions can occur and that the reactions can include injection site necrosis. Instruct patients to report promptly any break in the skin that is associated with blue-black discoloration, swelling, or drainage of fluid from the injection site [see Warnings and Precautions (5.4)].

Cardiac Disease

Advise patients that worsening of significant cardiac disease has been reported in patients using interferon beta. Advise patients of symptoms of worsening cardiac condition, and instruct patients to report them immediately to their physician [see Warnings and Precautions (5.5)].

Pulmonary Arterial Hypertension

Inform patients that PAH has occurred in patients treated with interferon beta products, including PLEGRIDY. Instruct patients to promptly report any new symptoms such as new or increasing fatigue or shortness of breath to their healthcare provider [see Warnings and Precautions (5.8)].

Seizure

Advise patients that seizures have been reported in patients using PLEGRIDY. Instruct patients to report seizures immediately to their physician [see Warnings and Precautions (5.10)].

Flu-like Symptoms

Inform patients that flu-like symptoms are common following initiation of therapy with PLEGRIDY. Prophylactic and concurrent use of analgesics and/or antipyretics may prevent or ameliorate flu-like symptoms sometimes experienced during interferon treatment [see Dosage and Administration (2.3) and Adverse Reactions (6.1)].

43643-09

Manufactured by: Biogen Inc. Cambridge, MA 02142 U.S. License # 1697 1-800-456-2255 PLEGRIDY is a registered trademark of Biogen. ©2013-2023 Biogen

Medication Guide PLEGRIDY[®] (PLEGG-rih-dee) (peginterferon beta-1a)

injection, for subcutaneous or intramuscular use

Read this Medication Guide before you start using PLEGRIDY, and each time you get a refill. There may be new information. This information does not take the place of talking with your healthcare provider about your medical condition or your treatment.

What is the most important information I should know about PLEGRIDY? PLEGRIDY can cause serious side effects, including:

• Liver problems or worsening of liver problems, including liver failure and death. Symptoms may include: yellowing of your skin or the white part of your eye, nausea, loss of appetite, tiredness, bleeding more easily than normal, confusion, sleepiness, dark colored urine, and pale stools.

During your treatment with PLEGRIDY you will need to see your healthcare provider and have regular blood tests to check for these possible side effects.

• **Depression or suicidal thoughts.** Symptoms may include: new or worsening depression (feeling hopeless or bad about yourself), thoughts of hurting yourself or suicide, irritability (getting upset easily), nervousness, or new or worsening anxiety.

Call your healthcare provider right away if you have any of the symptoms listed above.

What is PLEGRIDY?

- PLEGRIDY is a prescription medicine used to treat relapsing forms of multiple sclerosis (MS), to include clinically isolated syndrome, relapsing-remitting disease, and active secondary progressive disease, in adults.
- It is not known if PLEGRIDY is safe and effective in people under 18 or over 65 years of age.

Do not take PLEGRIDY if you:

• are allergic to interferon beta or peginterferon, or any of the other ingredients in PLEGRIDY. See the end of this Medication Guide for a complete list of ingredients in PLEGRIDY.

Before using PLEGRIDY, tell your healthcare provider about all of your medical conditions, including if you:

- are being treated for a mental illness or had treatment in the past for any mental illness, including depression and suicidal behavior.
- have or had liver problems.
- have or had low blood cell counts.
- have or had bleeding problems.
- have or had heart problems.
- have or had seizures (epilepsy).
- have or had thyroid problems.
- have or had any kind of autoimmune disease (where the body's immune system attacks the body's own cells).
- have or had an allergic reaction to rubber or latex. The tip of the cap of the PLEGRIDY prefilled syringe for intramuscular use is made of natural rubber latex.
- are pregnant or plan to become pregnant. It is not known if PLEGRIDY can harm your unborn baby. Tell your healthcare provider if you become pregnant during your treatment with PLEGRIDY.
- are breastfeeding or plan to breastfeed. PLEGRIDY may pass into your breastmilk. Talk to your healthcare provider about the best way to feed your baby if you use PLEGRIDY.

Tell your healthcare provider about all the medicines you take, including prescription and over-the-counter medicines, vitamins, and herbal supplements.

How should I use PLEGRIDY?

- See the detailed Instructions for Use for instructions on how to prepare and inject your dose of PLEGRIDY.
- Use PLEGRIDY exactly as your healthcare provider tells you. A healthcare provider should show you how to inject your PLEGRIDY before you use it for the first time.
- Your healthcare provider will tell you how much PLEGRIDY to inject and how often to inject PLEGRIDY. Do not inject more than your healthcare provider tells you to.
- When you use PLEGRIDY for the first time, your healthcare provider may tell you to slowly increase your dose.
- If you are prescribed PLEGRIDY for injection under the skin (subcutaneous injection):

- o you should use a PLEGRIDY Starter Pack to slowly adjust your dose when you begin treatment.
- inject PLEGRIDY under the skin of your stomach (abdomen), back of upper arm, or thigh 1 time every 14 days.
 If you are prescribed PLEGRIDY for injection into the muscle (intramuscular injection):
- If you are prescribed PLEGRIDY for injection into the muscle (intramuscular injection):
 - \circ $\:$ you should use a PLEGRIDY Titration Kit to slowly adjust your dose when you begin treatment.
 - o inject PLEGRIDY into your thigh 1 time every 14 days.
- If your healthcare provider changes where you are injecting PLEGRIDY (under the skin or into the muscle), you do not need to slowly increase your dose again.
- Change (rotate) the site you choose with each injection to help decrease the chance that you will have an injection site reaction. **Do not** inject into an area of the body where the skin is irritated, reddened, bruised, infected, or scarred in any way.
- After 2 hours check your injection site for redness, pain, itching, swelling, tenderness, a break in your skin that becomes blue and black, or drains fluid. If you have a skin reaction and it does not clear up in a few days, contact your healthcare provider.
- Always use a new, PLEGRIDY prefilled pen or new, unopened single dose prefilled syringe for each injection.

What are the possible side effects of PLEGRIDY?

.

See "What is the most important information I should know about PLEGRIDY?" PLEGRIDY may cause serious side effects, including:

- **serious allergic reactions.** Serious allergic reactions can happen if you take PLEGRIDY. Symptoms may include: itching, swelling of the face, eyes, lips, tongue, or throat, trouble breathing, feeling faint, anxiousness, skin rash, hives, skin bumps. Get emergency help right away if you have any of these symptoms. Talk to your healthcare provider before taking another dose of PLEGRIDY.
- **injection site reactions.** PLEGRIDY may commonly cause redness, pain, itching, or swelling at the place where your injection was given. Call your healthcare provider right away if an injection site becomes swollen and painful or the area looks infected. You may have a skin infection or an area of severe skin damage (necrosis) requiring treatment by a healthcare provider.
- heart problems, including congestive heart failure. Call your healthcare provider right away if you have worsening symptoms of heart failure such as shortness of breath or swelling of your lower legs or feet while using PLEGRIDY.
 - Some people using PLEGRIDY may have other heart problems, including low blood pressure, fast or abnormal heart beat, chest pain, heart attack, or a heart muscle problem (cardiomyopathy).
- **blood problems and changes in your blood tests.** PLEGRIDY can decrease your white blood cells or platelets, which can cause an increased risk of infection, bleeding, or anemia and can cause changes in your liver function tests. Your healthcare provider will do tests to monitor for side effects while you use PLEGRIDY.
- thrombotic microangiopathy (TMA). TMA is a condition that involves injury to the smallest blood vessels in your body. TMA can also cause injury to your red cells (the cells that carry oxygen to your organs and tissues) and your platelets (cells that help your blood clot) and can sometimes lead to death. Your healthcare provider may tell you to stop taking PLEGRIDY if you develop TMA.
- **pulmonary arterial hypertension.** Pulmonary arterial hypertension can occur with interferon beta products, including PLEGRIDY. Symptoms may include new or increasing fatigue or shortness of breath. Contact your healthcare provider right away if you develop these symptoms.
- **autoimmune diseases.** Problems with easy bleeding or bruising (idiopathic thrombocytopenia), thyroid gland problems (hyperthyroidism and hypothyroidism), and autoimmune hepatitis have happened in some people who use interferon beta.
- **seizures**. Some people have had seizures while taking PLEGRIDY, including people who have never had seizures before.

The most common side effects of PLEGRIDY include:

- **flu-like symptoms.** Many people who use PLEGRIDY have flu-like symptoms, especially early in the course of therapy. These symptoms are not really the flu. You cannot pass it on to anyone else.
 - You may be able to manage these flu-like symptoms by taking over-the-counter pain and fever reducers and drinking plenty of water.

Flu-like symptoms or other common side effects of PLEGRIDY may include: headache, muscle and joint aches, fever, chills, or tiredness.

These are not all the possible side effects of PLEGRIDY.

Call your doctor for medical advice about side effects. You may report side effects to FDA at 1-800-FDA-1088.

General Information about the safe and effective use of PLEGRIDY.

Medicines are sometimes prescribed for purposes other than those listed in a Medication Guide. Do not use PLEGRIDY for a condition for which it was not prescribed. Do not give PLEGRIDY to other people, even if they have the same symptoms that you have. It may harm them. You can ask your pharmacist or healthcare provider for information about PLEGRIDY that is written for health professionals.

What are the ingredients in PLEGRIDY?

Active ingredient: peginterferon beta-1a. Inactive ingredients:

- **Single-dose Prefilled Pen (subcutaneous injection only):** L-arginine hydrochloride, glacial acetic acid, polysorbate 20, and sodium acetate trihydrate in sterile water for injection.
- Single-dose Prefilled Syringe (subcutaneous and intramuscular injection): L-arginine hydrochloride, glacial acetic acid, polysorbate 20, and sodium acetate trihydrate in sterile water for injection.

For more information, go to www.plegridy.com or call 1-800-456-2255.

Manufactured by: Biogen Inc., Cambridge, MA 02142, U.S. License # 1697 PLEGRIDY is a registered trademark of Biogen. ©2013-2023 Biogen

This Medication Guide has been approved by the U.S. Food and Drug Administration.

Revised: 7/2023

INSTRUCTIONS FOR USE PLEGRIDY[®] (PLEGG-rih-dee) (peginterferon beta-1a) injection, for Subcutaneous Use Single-Dose Prefilled Pen Starter Pack

Important: Do not remove the Plegridy Pen cap until you are ready to inject.

How to Inject your Plegridy Pen

Read this Instructions for Use before you start using Plegridy and each time you get a refill of your prescription. There may be new information. This information does not take the place of talking to your healthcare provider about your medical condition or your treatment.

Note:

- **Before you use your Plegridy Pen for the first time**, your healthcare provider should show you or your caregiver how to prepare and inject your Plegridy Pen the right way.
- If you experience difficulty or have questions, call 1-800-456-2255.
- Plegridy Pen is for use under the skin only (subcutaneous).
- Each Plegridy Pen can be used 1 time only. Do not share your Plegridy Pen with anyone else. By sharing the Pen, you may give an infection to them or get an infection from them.
- Take your Plegridy Pen out of the refrigerator and let it come to room temperature for at least 30 minutes before your injection.
- **Do not** use more than 1 Plegridy Pen every 14 days.
- **Do not** use your Plegridy Pen if it has been dropped or is visibly damaged.

How should I store Plegridy?

- Store Plegridy in the refrigerator between 36°F to 46°F (2°C to 8°C).
- If a refrigerator is not available, PLEGRIDY may be stored at room temperature up to 77°F (25°C) for up to 30 days in total.
- Keep Plegridy in the original carton to protect it from light.
- Do not freeze Plegridy.
- Keep Plegridy Pens, needles, and all medicines out of the reach of children.

Supplies needed for your Starter Pack for Plegridy Pen injection (See Figure A):

- 1 Starter Pack for Plegridy Pen which contains:
 - 1 Plegridy 63 mcg Pen (orange pen)
 - 1 Plegridy 94 mcg Pen (blue pen)

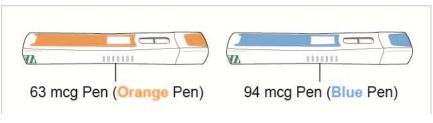


Figure A

Additional supplies which are not included in the pack (See Figure B):

- alcohol wipe
- gauze pad
- adhesive bandage
- 1 sharps container for throwing away used needles and Plegridy Pens. See "**Disposing** of your used Plegridy Pens" at the end of these instructions.
- a well-lit area and a clean, flat surface to work on, like a table

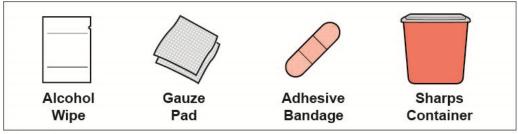


Figure B

Dose Schedule

• **Choose the right Plegridy Pen for your dose.** The Starter Pack for Plegridy Pen contains your first 2 injections to slowly adjust your dose.

When	Which Dose	Choose
Day 1	First Dose:	Orange Pen (See Figure C)
(63 mcg)	63 mcg	
		Figure C
When	Which Dose	Choose
Day 15	Second Dose:	Blue Pen (See Figure D)
(94 mcg)	94 mcg	

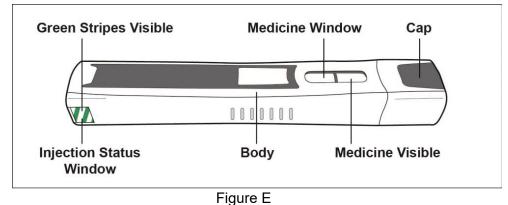
VV 010010
Figure D

• Make sure you use the 63 mcg orange pen for your first dose (on day 1).

• Make sure you use the 94 mcg blue pen for your second dose (on day 15).

Ask your healthcare provider which Plegridy Pen you should use for your correct dose if you are not sure.





Important: Do not remove the Plegridy Pen cap until you are ready to inject. If you remove the cap before you are ready to inject, do not re-cap the pen. Re-capping could cause the pen to lock.

Preparing for your injection:

Step 1: Take your Plegridy Pen out of the refrigerator and let it come to room temperature for at least 30 minutes.

• **Do not** use external heat sources such as hot water to warm your Plegridy Pen.

Step 2: Collect your supplies and wash your hands

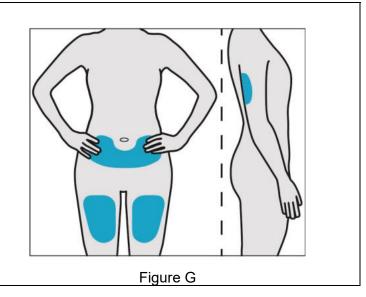
- Find a well-lit area and a clean, flat surface like a table and collect all the supplies you will need to give yourself or to receive an injection.
- Wash your hands with soap and water.

Step 3: Check your Plegridy Pen (see Figure F)

Check the injection status window on your Plegridy Pen. Before you give your injection, you should see green stripes in the injection status window. • **Do not** use Plegridy Pen if you do not see the green stripes in the injection status window. **Injection Status** Check the expiration date printed on your Plegridy Window Pen. **Do not** use Plegridy Pen past the expiration 0 date. Check the medicine window on your Plegridy Pen • and make sure the Plegridy medicine is clear and Expiration colorless. Date • **Do not** use Plegridy Pen if the liquid is colored, cloudy, or has floating particles in it. • You might see air bubbles in the medicine window. This is normal and will not affect your dose.

Step 4: Choose and clean your injection site

- Plegridy Pen is for use under the skin only (subcutaneous).
- Plegridy Pen should be injected into your thigh, stomach area (abdomen) or the back of your upper arm (See Figure G).
 - Do not inject into an area of your body where the skin is irritated, reddened, bruised, infected or scarred.
- Change (rotate) your injection site for each injection. Do not use the same injection site for each injection.



Medicine Window

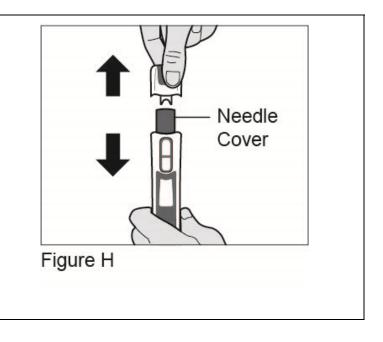
Figure F

•	Choose an injection site and wipe your skin with an alcohol wipe.
	• Do not touch this area again before giving your injection.
•	Let your injection site dry on its own before injecting your dose.

Giving your injection:

Step 5: Remove the Plegridy Pen cap

- Pull the Plegridy Pen cap straight off and set it aside (See Figure H).
 - The needle is covered by the needle cover and the needle will not be seen.
- Important information:
 - **Do not** touch or clean the needle cover. You could get a needle stick injury or the pen may lock.
 - **Do not** recap your Plegridy Pen. This could lock the pen.
- Your Plegridy Pen is ready to inject after the cap is removed.



Step 6: Give your injection

- Place your Plegridy Pen on your chosen injection site.
 - You should hold your Plegridy Pen at a 90° angle to your injection site so that you can see the green stripes in the injection status window (See Figure I).
 - Do not use your Plegridy Pen unless you see green stripes in the injection status window.

Note: Be ready to inject before you start pressing your Plegridy Pen down on your injection site. After you start pressing, the needle cover will lock when it is lifted from the site.

- Firmly press and hold down your Plegridy Pen on your injection site. This will insert the needle and start your injection (See Figure J).
 - You will hear a clicking sound.
- Continue to hold your Plegridy Pen firmly down on your injection site until the clicking sound has stopped (See figure K).
 - Do not lift your Plegridy Pen off your injection site until the clicking sound stops and you see green checkmarks in the injection status window.

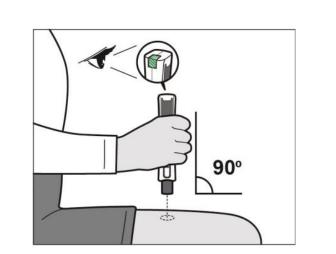


Figure I

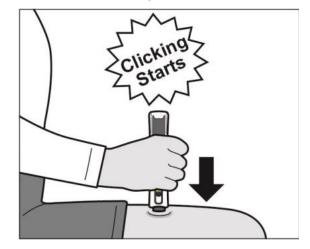
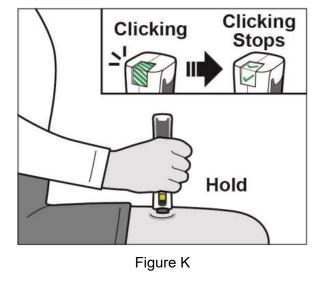
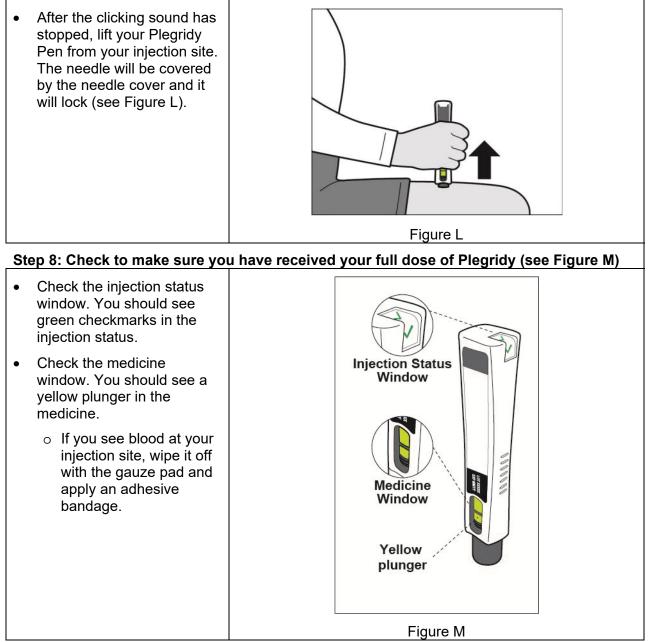


Figure J



If you do not hear clicking sounds, or you do not see green checkmarks in the injection status window after trying to give your injection, your Plegridy Pen may have locked and you should call 1-800-456-2255 for help.

Step 7: Remove your Plegridy Pen from your injection site



After your injection:

After Use – Parts of your Plegridy Pen (Figure N)

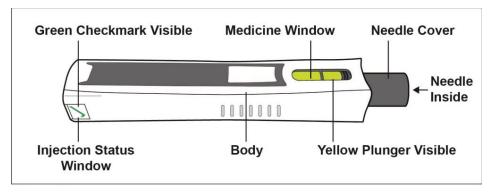


Figure N

Important: Do not touch the needle cover in any way. You could get a needle stick injury.

Note: After the pen has been removed from the injection site, the needle cover will lock to protect against needle stick injury. **Do not** recap your Plegridy Pen.

Step 9: Disposing of your used Plegridy Pens

- Put your used Plegridy Pens in a FDA-cleared sharps disposal container right away after use. **Do not throw away (dispose of) Plegridy Pens in your household trash.**
- If you do not have a FDA-cleared sharps disposal container, you may use a household container that is:
 - o made of a heavy-duty plastic,
 - can be closed with a tight-fitting, puncture-resistant lid, without sharps being able to come out,
 - o upright and stable during use,
 - o leak resistant, and
 - o properly labeled to warn of hazardous waste inside the container.
- When your sharps disposal container is almost full, you will need to follow your community guidelines for the right way to dispose of your sharps disposal container. There may be state or local laws about how you should throw away used needles and pens. For more information about safe sharps disposal, and for specific information about sharps disposal in the state that you live in, go to the FDA's website at: http://www.fda.gov/safesharpsdisposal.
- **Do not** dispose of your used sharps disposal container in your household trash unless your community guidelines permit this. **Do not** recycle your used sharps disposal container.
- **Do not** recap your Plegridy Pen.

Step 10: Check your injection site

- Plegridy may commonly cause redness, pain or swelling of your skin at the injection site.
- After 2 hours check your injection site for redness, swelling or tenderness.
- Call your healthcare provider right away if your injection site becomes swollen and painful or the area looks infected and does not heal within a few days.

Questions?

For product or service-related questions, call 1-800-456-2255 or go to <u>www.plegridy.com</u>.

This Instructions for Use has been approved by the U.S. Food and Drug Administration.

Manufactured by: Biogen Inc., Cambridge, MA 02142, U.S. License # 1697 ©2013-2020 Biogen. All rights reserved. 1-800-456-2255 Issued: 03/2020

43839-03

INSTRUCTIONS FOR USE

PLEGRIDY[®] (PLEGG-rih-dee)

(peginterferon beta-1a) injection, for Subcutaneous Use

Single-Dose Prefilled Pen

125 mcg

Important: Do not remove the Plegridy Pen cap until you are ready to inject.

How to Inject your Plegridy Pen

Read this Instructions for Use before you start using Plegridy and each time you get a refill of your prescription. There may be new information. This information does not take the place of talking to your healthcare provider about your medical condition or your treatment.

Note:

- **Before you use your Plegridy Pen for the first time**, your healthcare provider should show you or your caregiver how to prepare and inject your Plegridy Pen the right way.
- If you experience difficulty or have questions, call 1-800-456-2255.
- Plegridy Pen is for use under the skin only (subcutaneous).
- Each Plegridy Pen can be used 1 time only. Do not share your Plegridy Pen with anyone else. By sharing the Pen, you may give an infection to them or get an infection from them.
- Take your Plegridy Pen out of the refrigerator and let it come to room temperature for at least 30 minutes before your injection.
- **Do not** use more than 1 Plegridy Pen every 14 days.
- **Do not** use your Plegridy Pen if it has been dropped or is visibly damaged.

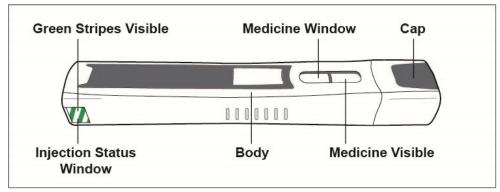
How should I store Plegridy?

- Store Plegridy in the refrigerator between 36°F to 46°F (2°C to 8°C).
- If a refrigerator is not available, PLEGRIDY may be stored at room temperature up to 77°F (25°C) for up to 30 days in total.
- Keep Plegridy in the original carton to protect it from light.
- Do not freeze Plegridy.
- Keep Plegridy Pens, needles, and all medicines out of the reach of children.

Supplies needed for your Plegridy Pen injection:

• 1 Plegridy 125 mcg Pen (see Figure A)

Before Use – Parts of your Plegridy Pen (Figure A)





Important: Do not remove the Plegridy Pen cap until you are ready to inject. If you remove the cap before you are ready to inject, do not re-cap the pen. Re-capping could cause the pen to lock.

Additional supplies which are not included in the pack (See Figure B):

- alcohol wipe
- gauze pad
- adhesive bandage
- 1 sharps container for throwing away used needles and Plegridy Pens. See "**Disposing** of your used Plegridy Pens" at the end of these instructions.
- a well-lit area and a clean, flat surface to work on, like a table

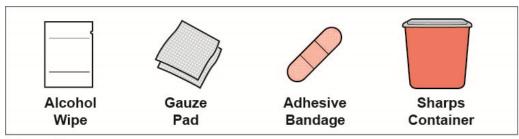


Figure B

Preparing for your injection:

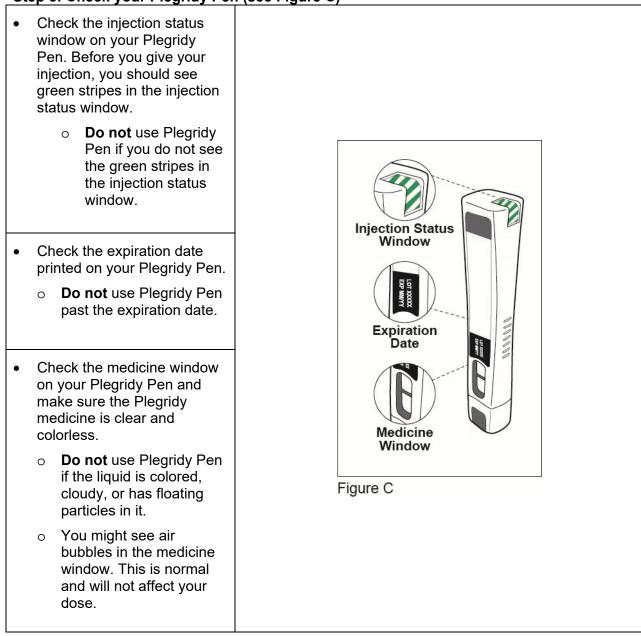
Step 1: Take your Plegridy Pen out of the refrigerator and let it come to room temperature for at least 30 minutes.

• **Do not** use external heat sources such as hot water to warm your Plegridy Pen.

Step 2: Collect your supplies and wash your hands

- Find a well-lit area and a clean, flat surface like a table and collect all the supplies you will need to give yourself or to receive an injection.
- Wash your hands with soap and water.

Step 3: Check your Plegridy Pen (see Figure C)

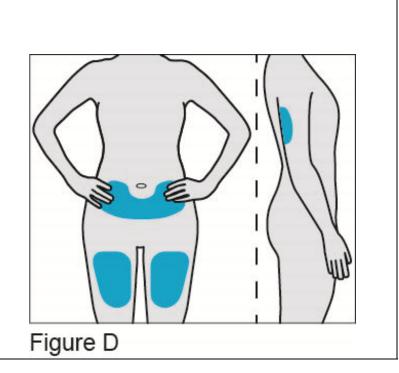


Step 4: Choose and clean your injection site

•	Plegridy Pen is for use under the skin only (subcutaneous).	
•	Plegridy Pen should be injected into your thigh, abdomen or the back of your upper arm (See Figure D).	
	• Do not inject into an area of your body where the	

skin is irritated, reddened, bruised, infected or scarred.

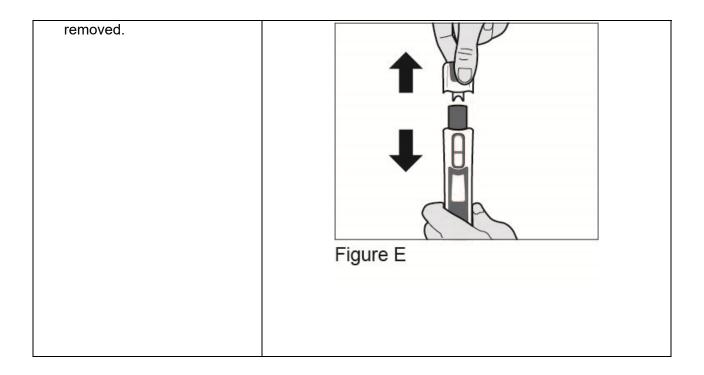
- Change (rotate) your injection site for each injection. Do not use the same injection site for each injection.
- Choose an injection site and wipe your skin with an alcohol wipe.
 - **Do not** touch this area again before giving your injection.
- Let your injection site dry on its own before injecting your dose.



Giving your injection:

Step 5: Remove the Plegridy Pen cap

•	Pull the Plegridy Pen cap straight off and set it aside (See Figure E).
	• The needle is covered by the needle cover and the needle will not be seen.
•	Important information:
	 Do not touch or clean the needle cover. You could get a needle stick injury or the pen may lock.
	 Do not recap your Plegridy Pen. This could lock the pen.
•	Your Plegridy Pen is ready to inject after the cap is



Step 6: Give your injection

- Place your Plegridy Pen on your chosen injection site.
 - You should hold your Plegridy Pen at a 90° angle to your injection site so that you can see the green stripes in the injection status window (See Figure F).
 - Do not use your Plegridy Pen unless you see green stripes in the injection status window.

Note: Be ready to inject before you start pressing your Plegridy Pen down on your injection site. After you start pressing, the needle cover will lock when it is lifted from the site.

- Firmly press and hold down your Plegridy Pen on your injection site. This will insert the needle and start your injection (See Figure G).
 - You will hear a clicking sound.
- Continue to hold your Plegridy Pen firmly down on your injection site until the clicking sound has stopped (see Figure H).
 - Do not lift your Plegridy Pen off your injection site until the clicking sound stops and you see green checkmarks in the injection status window.

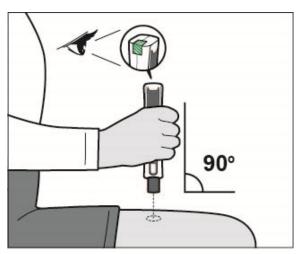
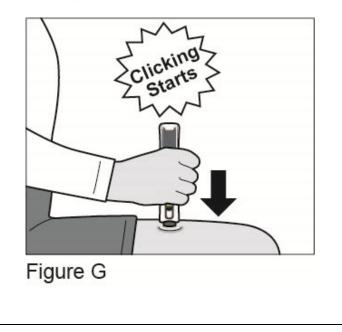
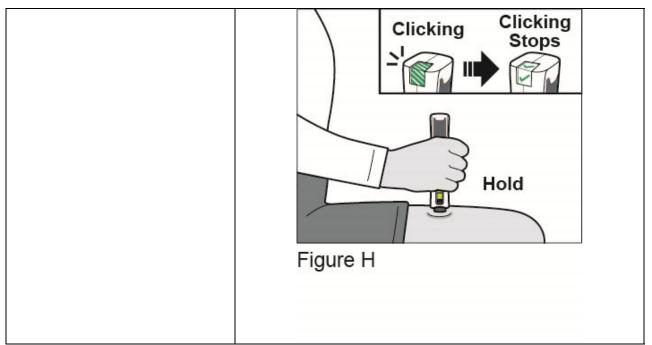


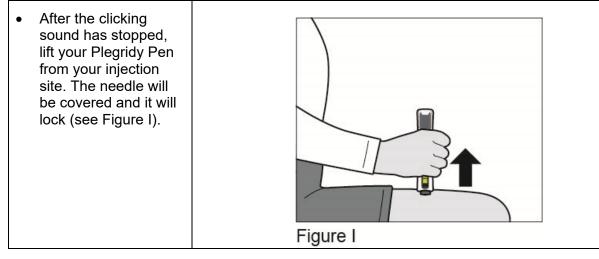
Figure F



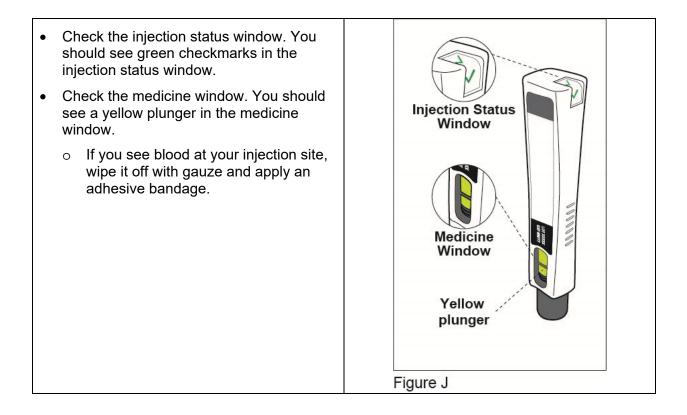


If you do not hear clicking sounds or you do not see green checkmarks in the injection status window after trying to give your injection, your Plegridy Pen may have locked and you should call 1-800-456-2255.

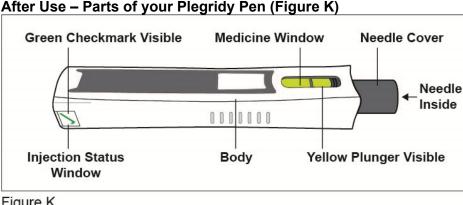
Step 7: Remove your Plegridy Pen from your injection site



Step 8: Check and make sure you received your full dose of Plegridy (see Figure J)



After your injection:



After Use – Parts of your Plegridy Pen (Figure K)

Important: Do not touch the needle cover in any way. You could get a needle stick injury.

Note: After the pen has been removed from the injection site, the needle cover will lock to protect against needle stick injury. Do not recap your Plegridy Pen.

Step 9: Disposing of your used Plegridy Pens

Figure K

- Put your used Plegridy Pens in an FDA-cleared sharps disposal container right away after use. **Do not throw away (dispose of) Plegridy Pens in your household trash.**
- If you do not have an FDA-cleared sharps disposal container, you may use a household container that is:
 - o made of a heavy-duty plastic,
 - can be closed with a tight-fitting, puncture-resistant lid, without sharps being able to come out,
 - o upright and stable during use,
 - o leak resistant, and
 - o properly labeled to warn of hazardous waste inside the container.
- When your sharps disposal container is almost full, you will need to follow your community guidelines for the right way to dispose of your sharps disposal container. There may be state or local laws about how you should throw away used needles and pens. For more information about safe sharps disposal, and for specific information about sharps disposal in the state that you live in, go to the FDA's website at: http://www.fda.gov/safesharpsdisposal.
- **Do not** dispose of your used sharps disposal container in your household trash unless your community guidelines permit this. **Do not** recycle your used sharps disposal container.
- **Do not** recap your Plegridy Pen.

Step 10: Check your injection site

- Plegridy may commonly cause redness, pain or swelling of your skin at the injection site.
- After 2 hours, check your injection site for redness, swelling or tenderness. Call your healthcare provider right away if your injection site becomes swollen and painful or the area looks infected and does not heal within a few days.

Questions?

For product or service-related questions, call 1-800-456-2255 or go to <u>www.plegridy.com</u>.

This Instructions for Use has been approved by the U.S. Food and Drug Administration.

Manufactured by: Biogen Inc., Cambridge, MA 02142, U.S. License # 1697 ©2013-2020 Biogen. All rights reserved. 1-800-456-2255

Issued: 03/2020

43644-03

INSTRUCTIONS FOR USE PLEGRIDY[®] (PLEGG-rih-dee) (peginterferon beta-1a) injection for Subcutaneous Use Single-Dose Prefilled Syringe Starter Pack

How to Inject your Plegridy Prefilled Syringe

Read this Instructions for Use before you start using Plegridy and each time you get a refill of your prescription. There may be new information. This information does not take the place of talking to your healthcare provider about your medical condition or your treatment.

Note:

- **Before you use your Plegridy Prefilled Syringe for the first time,** your healthcare provider should show you or your caregiver how to prepare and inject your Plegridy Prefilled Syringe the right way.
- If you experience difficulty or have questions, call 1-800-456-2255.
- Plegridy Prefilled Syringe is for use under the skin only (subcutaneous).
- Each Plegridy Prefilled Syringe can be used 1 time only. Do not share your Plegridy Prefilled Syringe with anyone else. By sharing the needle, you may give an infection to them or get an infection from them.
- Take your Plegridy Prefilled Syringe out of the refrigerator and let it come to room temperature for at least 30 minutes before your injection.
- **Do not** use more than 1 Plegridy Prefilled Syringe every 14 days.
- **Do not** use your Plegridy Prefilled Syringe if it has been dropped or is visibly damaged.

How should I store Plegridy?

- Store Plegridy in the refrigerator between 36°F to 46°F (2°C to 8°C).
- If a refrigerator is not available, PLEGRIDY may be stored at room temperature up to 77°F (25°C) for up to 30 days in total.
- Keep Plegridy in the original carton to protect it from light.
- Do not freeze Plegridy.
- Keep Plegridy Prefilled Syringes, needles, and all medicines out of the reach of children.

Supplies needed for your Starter Pack for Plegridy Prefilled Syringe injection (See Figure A):

- 1 Starter Pack for Plegridy Prefilled Syringe which contains:
 - 1 Plegridy 63 mcg Prefilled Syringe (orange syringe)

• 1 Plegridy 94 mcg Prefilled Syringe (blue syringe)



Figure A

Additional supplies which are not included in the pack (See Figure B):

- alcohol wipe
- gauze pad
- adhesive bandage
- 1 sharps container for throwing away used needles and Plegridy Prefilled Syringes. See "Disposing of your used Plegridy Prefilled Syringes" at the end of these instructions.
- a well-lit area and a clean, flat surface to work on, like a table



Figure B

Dose Schedule

• **Choose the right Plegridy Prefilled Syringe for your dose.** The Starter Pack for Plegridy Prefilled Syringe contains your first 2 injections to slowly adjust your dose.

When	Which Dose	Choose	
Day 1	First Dose:	Orange Syringe (See Figure C)	
(63 mcg)	63 mcg		
		Figure C	
When	Which Dose	Choose	
Day 15	Second Dose:	Blue Syringe (See Figure D)	
(94 mcg)	94 mcg	Constant (town (North))	
		Figure D	

- Make sure you use the 63 mcg orange syringe for your first dose (on day 1).
- Make sure you use the 94 mcg blue syringe for your second dose (on day 15).

Ask your healthcare provider which Plegridy Prefilled Syringe you should use for your correct dose if you are not sure.

Parts of your Plegridy Prefilled Syringe (See Figure E):



Figure E

Preparing for your injection:

Step 1: Take your Plegridy Prefilled Syringe out of the refrigerator and let it come to room temperature for at least 30 minutes.

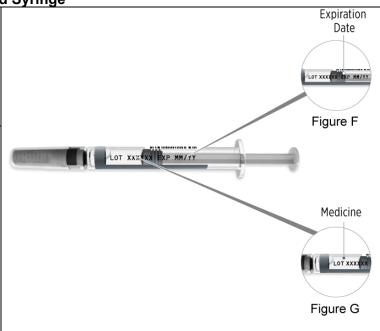
• **Do not** use external heat sources such as hot water to warm your Plegridy Prefilled Syringe.

Step 2: Collect your supplies and wash your hands

- Find a well-lit area and a clean, flat surface like a table and collect all the supplies you will need to give yourself or to receive an injection.
- Wash your hands with soap and water.

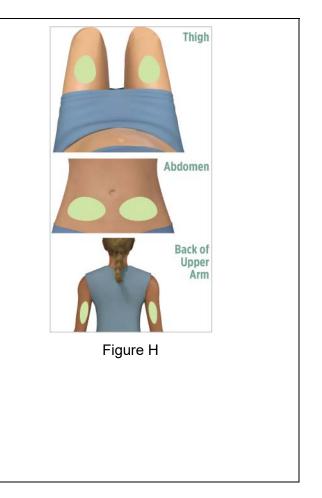
Step 3: Check your Plegridy Prefilled Syringe

- Check the expiration date printed on your Plegridy Prefilled Syringe (See Figure F).
 - Do not use Plegridy Prefilled Syringe past the expiration date.
- Check that your Plegridy medicine is clear and colorless (See Figure G).
 - Do not use Plegridy Prefilled Syringe if the liquid is colored, cloudy, or has floating particles in it.
 - You might see air bubbles in your Plegridy medicine. This is normal and will not affect your dose.



Step 4: Choose and clean your injection site

- Plegridy Prefilled Syringe is for use under the skin only (subcutaneous).
- Plegridy Prefilled Syringe should be injected into your thigh, stomach area (abdomen) or the back of your upper arm (See Figure H).
 - **Do not** inject directly into your belly button.
 - Do not inject into an area of your body where the skin is irritated, reddened, bruised, infected or scarred.
- Change (rotate) your injection site for each injection. Do not use the same injection site for each injection.
- Choose an injection site and wipe your skin with an alcohol wipe.
 - Do not touch this area again before giving your injection.
- Let your injection site dry on its own before injecting the dose.
- **Do not** take off the Plegridy Prefilled Syringe needle cover until you are ready



to inject.

Giving Your Injection:

Step 5: Remove the Plegridy Prefilled Syringe needle cover

- With 1 hand, hold your Plegridy Prefilled Syringe. With your other hand, firmly hold the needle cover and pull the needle cover straight off the needle (See Figure I).
 - **Be careful** when removing the needle cover to avoid getting a needle stick injury.
 - **Do not** touch the needle.
 - Important: Do not recap the Plegridy Prefilled Syringe. You could get a needle stick injury.
 - Throw away the needle cover after your injection.

Step 6: Gently pinch the injection site

• With 1 hand, use your thumb and first finger and pinch the skin around your cleaned injection site (See Figure J).



Figure I

Needle

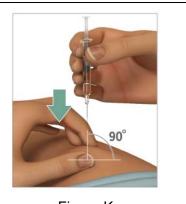
Cover

Needle

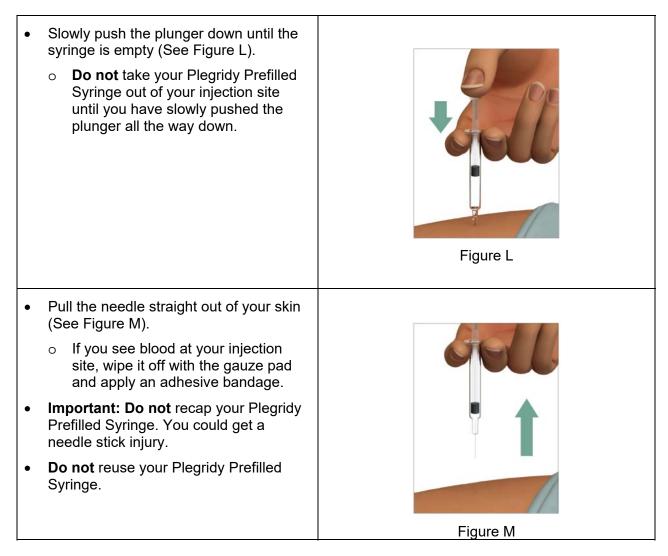
Figure J

Step 7: Give your Plegridy Prefilled Syringe injection

- With your other hand, hold your Plegridy Prefilled Syringe like a pencil. Use a quick dart-like motion and insert the needle at a 90° angle into your skin (See Figure K).
- After the needle is in, let go of your skin.







After Your Injection:

Step 8: Disposing of your used Plegridy Prefilled Syringes

- Put your used Plegridy Prefilled Syringes in a FDA-cleared sharps disposal container right away after use. **Do not throw away (dispose of) Plegridy Prefilled Syringes in your household trash.**
- If you do not have a FDA-cleared sharps disposal container, you may use a household container that is:
 - o made of a heavy-duty plastic,
 - $\circ\;$ can be closed with a tight-fitting, puncture-resistant lid, without sharps being able to come out,
 - o upright and stable during use,
 - o leak resistant, and
 - o properly labeled to warn of hazardous waste inside the container.

- When your sharps disposal container is almost full, you will need to follow your community guidelines for the right way to dispose of your sharps disposal container. There may be state or local laws about how you should throw away used needles and syringes. For more information about safe sharps disposal, and for specific information about sharps disposal in the state that you live in, go to the FDA's website at: http://www.fda.gov/safesharpsdisposal.
- **Do not** dispose of your used sharps disposal container in your household trash unless your community guidelines permit this. **Do not** recycle your used sharps disposal container.

Step 9: Check your injection site

- Plegridy may commonly cause redness, pain or swelling of your skin at the injection site.
- After 2 hours check your injection site for redness, swelling or tenderness.
- Call your healthcare provider right away if your injection site becomes swollen and painful or the area looks infected and does not heal within a few days.

Questions?

For product or service-related questions, call 1-800-456-2255 or go to <u>www.plegridy.com</u>.

This Instructions for Use has been approved by the U.S. Food and Drug Administration.

Manufactured by: Biogen Inc., Cambridge, MA 02142, U.S. License # 1697 ©2013-2020 Biogen. All rights reserved. 1-800-456-2255

Issued: 03/2020

43840-05

INSTRUCTIONS FOR USE PLEGRIDY[®] (PLEGG-rih-dee) (peginterferon beta-1a) injection, for Subcutaneous Use Single-Dose Prefilled Syringe 125 mcg

How to Inject your Plegridy Prefilled Syringe

Read this Instructions for Use before you start using Plegridy and each time you get a refill of your prescription. There may be new information. This information does not take the place of talking to your healthcare provider about your medical condition or your treatment.

Important Information

Follow this Instructions for Use for the Plegridy prefilled syringe for subcutaneous use (under the skin). There is a different Instructions for Use for the Plegridy prefilled syringe for intramuscular use (into the muscle).

Note:

- Before you use your Plegridy Prefilled Syringe for the first time, your healthcare provider should show you or your caregiver how to prepare and inject your Plegridy Prefilled Syringe the right way.
- If you experience difficulty or have questions, call 1-800-456-2255.
- Plegridy Prefilled Syringe is for use under the skin only (subcutaneous).
- Each Plegridy Prefilled Syringe can be used 1 time only. Do not share your Plegridy Prefilled Syringe with anyone else. By sharing the needle, you may give an infection to them or get an infection from them.
- Take your Plegridy Prefilled Syringe out of the refrigerator and let it come to room temperature for at least 30 minutes before your injection.
- Do not use more than 1 Plegridy Prefilled Syringe every 14 days.
- **Do not** use your Plegridy Prefilled Syringe if it has been dropped or is visibly damaged.

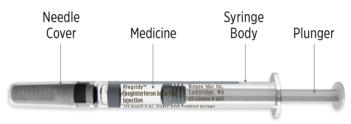
How should I store Plegridy?

- Store Plegridy in the refrigerator between 36°F to 46°F (2°C to 8°C).
- If a refrigerator is not available, PLEGRIDY may be stored at room temperature up to 77°F (25°C) for up to 30 days in total.
- Keep Plegridy in the original carton to protect it from light.
- **Do not** freeze Plegridy.

• Keep Plegridy Prefilled Syringes, needles, and all medicines out of the reach of children.

Supplies needed for your Plegridy Prefilled Syringe injection:

• 1 Plegridy 125 mcg Prefilled Syringe (See Figure A)





Additional supplies which are not included in the pack (See Figure B):

- alcohol wipe
- gauze pad
- adhesive bandage
- 1 sharps container for throwing away used needles and Plegridy Prefilled Syringes. See "Disposing of your used Plegridy Prefilled Syringes" at the end of these instructions.
- a well-lit area and a clean, flat surface to work on, like a table



Preparing for your injection:

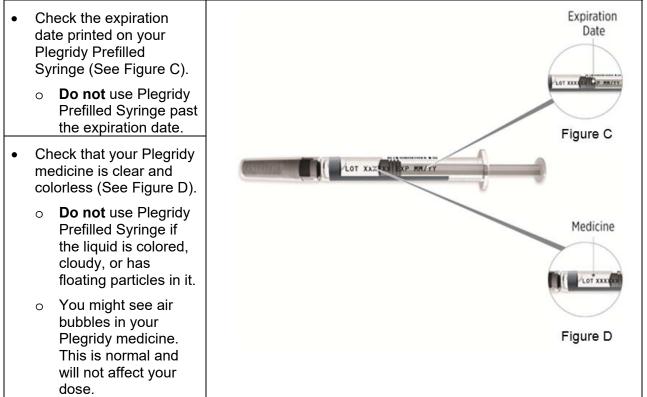
Step 1: Take your Plegridy Prefilled Syringe out of the refrigerator and let it come to room temperature for at least 30 minutes.

 Do not use external heat sources such as hot water to warm your Plegridy Prefilled Syringe.

Step 2: Collect your supplies and wash your hands

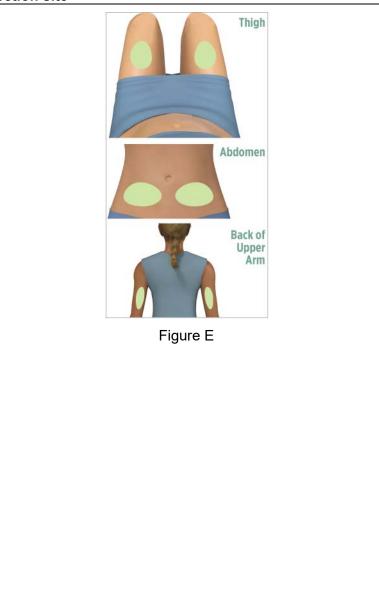
- Find a well-lit area and a clean, flat surface like a table and collect all the supplies you will need to give yourself or to receive an injection.
- Wash your hands with soap and water.

Step 3: Check your Plegridy Prefilled Syringe



Step 4: Choose and clean your injection site

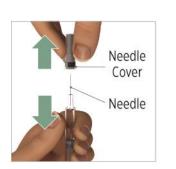
- Plegridy Prefilled Syringe is for use under the skin only (subcutaneous).
- Plegridy Prefilled Syringe should be injected into your thigh, abdomen or the back of your upper arm (See Figure E).
 - **Do not** inject directly into your belly button.
 - Do not inject into an area of your body where the skin is irritated, reddened, bruised, infected or scarred.
- Change (rotate) your injection site for each injection. Do not use the same injection site for each injection.
- Choose an injection site and wipe your skin with an alcohol wipe.
 - Do not touch this area again before giving your injection.
- Let your injection site dry on its own before injecting your dose.
- **Do not** take off the Plegridy Prefilled Syringe needle cover until you are ready to inject.



Giving Your Injection:

Step 5: Remove the Plegridy Prefilled Syringe needle cover

- With 1 hand, hold your Plegridy Prefilled Syringe. With your other hand, firmly hold the needle cover and pull the needle cover straight off the needle (See Figure F).
 - Be careful when removing the needle cover to avoid getting a needle stick injury.
 - **Do not** touch the needle.
 - Important: Do not recap the Plegridy Prefilled Syringe. You could get a needle stick injury.
 - Throw away the needle cover after your injection.





Step 6: Gently pinch the injection site

• With 1 hand, use your thumb and first finger and pinch the skin around your cleaned injection site (See Figure G).

Step 7: Give your Plegridy Prefilled Syringe injection

Step 7: Give your Plegridy Pr	
 With your other hand, hold your Plegridy Prefilled Syringe like a pencil. Use a quick dart- like motion and insert the needle at a 90° angle into your skin (See Figure H). After the needle is in, let go of your skin. 	Figure H
 Slowly push the plunger down until the syringe is empty (See Figure I). Do not take your Plegridy Prefilled Syringe out of your injection site until you have slowly pushed the plunger all the way down. 	Figure I
 Pull the needle straight out of your skin (See Figure J). If you see blood at your injection site, wipe it off with gauze and apply an adhesive bandage. Important: Do not recap your Plegridy Prefilled Syringe. You could get a needle stick injury. Do not reuse your Plegridy Prefilled Syringe. 	Figure J

After Your Injection:

Step 8: Disposing of your used Plegridy Prefilled Syringes

- Put your used Plegridy Prefilled Syringes in an FDA-cleared sharps disposal container right away after use. **Do not throw away (dispose of) Plegridy Prefilled Syringes in your household trash.**
- If you do not have a FDA-cleared sharps disposal container, you may use a household container that is:
 - o made of a heavy-duty plastic,
 - can be closed with a tight-fitting, puncture-resistant lid, without sharps being able to come out,
 - o upright and stable during use,
 - o leak resistant, and
 - o properly labeled to warn of hazardous waste inside the container.
- When your sharps disposal container is almost full, you will need to follow your community guidelines for the right way to dispose of your sharps disposal container. There may be state or local laws about how you should throw away used needles and syringes. For more information about safe sharps disposal, and for specific information about sharps disposal in the state that you live in, go to the FDA's website at: http://www.fda.gov/safesharpsdisposal.
- **Do not** dispose of your used sharps disposal container in your household trash unless your community guidelines permit this. **Do not** recycle your used sharps disposal container.

Step 9: Check your injection site

- Plegridy may commonly cause redness, pain or swelling of your skin at the injection site.
- After 2 hours, check your injection site for redness, swelling or tenderness.
- Call your healthcare provider right away if your injection site becomes swollen and painful or the area looks infected and does not heal within a few days.

Questions?

For product or service-related questions, call 1-800-456-2255 or go to <u>www.plegridy.com</u>.

This Instructions for Use has been approved by the U.S. Food and Drug Administration.

Manufactured by: Biogen Inc., Cambridge, MA 02142, U.S. License # 1697 ©2013-2021 Biogen. All rights reserved. 1-800-456-2255

Issued: 1/2021 43654-04

Instructions for Use

PLEGRIDY[®] (PLEGG-rih-dee)

(peginterferon beta-1a)

injection for intramuscular use

Single-Dose Prefilled Syringe

Read this Instructions for Use before you start using Plegridy and each time you get a refill. There may be new information. This information does not take the place of talking to your healthcare provider about your medical condition or your treatment.

Important information:

- The tip of the cap of the Plegridy prefilled syringe is made of natural rubber latex. Tell your healthcare provider if you are allergic to rubber or latex.
- Follow this Instructions for Use for the Plegridy prefilled syringe for intramuscular use (into the muscle). There is a different Instructions for Use for the Plegridy prefilled syringe for subcutaneous use (under the skin).

Note:

- Before you use your Plegridy prefilled syringe for the first time, your healthcare provider should show you or your caregiver how to prepare and inject your Plegridy prefilled syringe the right way.
- Each Plegridy prefilled syringe can be used 1 time only. Do not share your Plegridy prefilled syringe with anyone else. By sharing the needle, you may give an infection to them or get an infection from them.
- Do not use more than 1 Plegridy prefilled syringe every 14 days.

How should I store Plegridy?

- Store Plegridy in the refrigerator between 36°F to 46°F (2°C to 8°C).
- If a refrigerator is not available, Plegridy may be stored at room temperature up to 77°F (25°C) for a total of 30 days.
- You can store your Plegridy prefilled syringes at room temperature and then put it back in the refrigerator.
- Do not freeze Plegridy. Do not use Plegridy that has been frozen.
- Store Plegridy in the original carton to protect it from light.

Keep the Plegridy prefilled syringe and all medicines out of the reach of children.

Supplies you will need for the Plegridy injection:

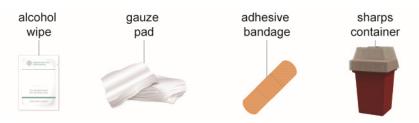
- 1 Plegridy Administration Dose Pack that contains:
 - o 1 Plegridy prefilled syringe
 - 23 gauge, 1¼ inch long sterile needle

23 gauge, 1¼ inch long sterile needle	Plegridy prefilled syringe	-

Additional supplies not included in your Plegridy Administration Dose pack:

- 1 alcohol wipe
- 1 gauze pad
- 1 adhesive bandage

• a sharps disposal container for throwing away used syringes and needles. See "After the Plegridy injection" at the end of these instructions.




Preparing the dose of Plegridy:

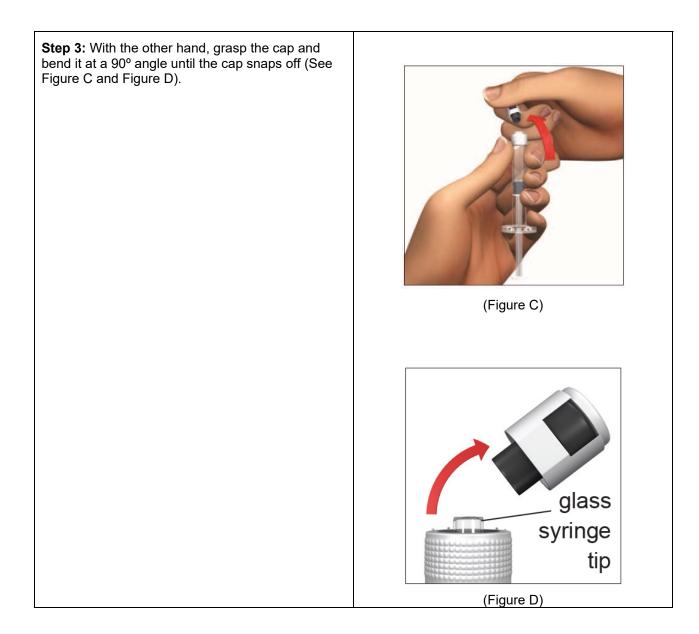
- Find a well-lit, clean, flat work surface like a table and collect all the supplies you will need to give yourself or receive an injection.
- Take 1 Plegridy Administration Dose Pack out of the refrigerator and let it come to room temperature for about 30
 minutes. **Do not** use external heat sources such as hot water to warm the Plegridy prefilled syringe.
- Check the expiration date printed on the Plegridy prefilled syringe, Plegridy Administration Dose Pack, and the outer carton. **Do not** use the Plegridy prefilled syringe past the expiration date.
- Wash your hands with soap and water.

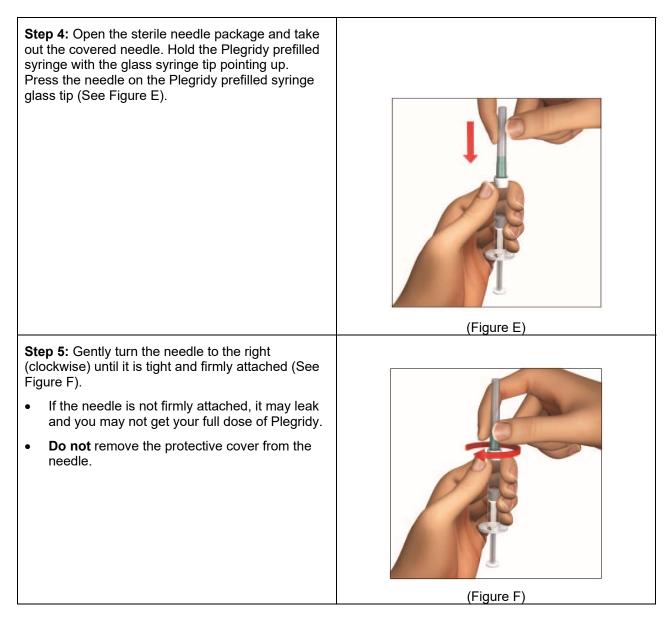
Identifying parts of the Plegridy prefilled syringe (See Figure A).

Preparing the Plegridy injection:



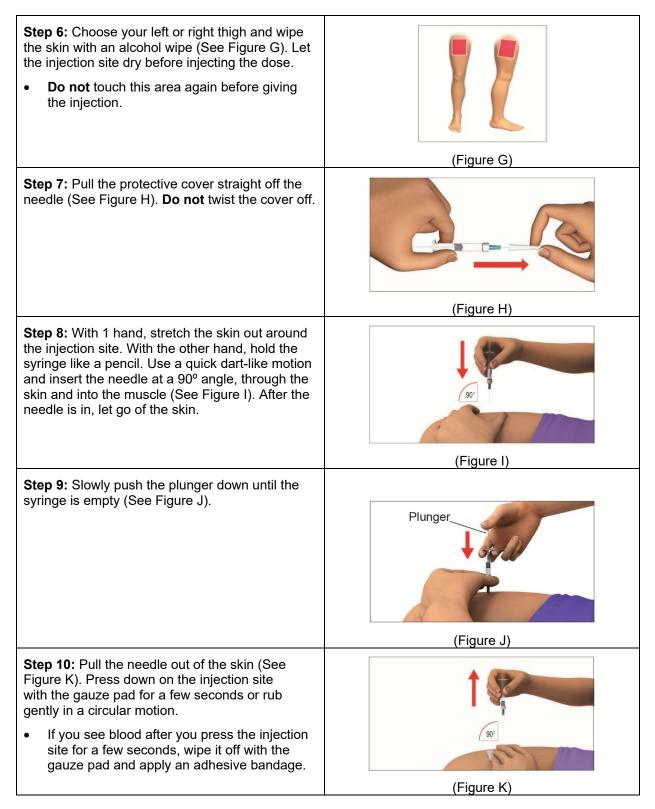
If you cannot use that syringe, you will need to get	
a new syringe. Contact Biogen at 1-800-456-2255.	
Step 2: With 1 hand, hold the Plegridy prefilled syringe right under the cap and with the cap pointing up (See Figure B).	
 Make sure you are holding the Plegridy prefilled syringe by the ridged part, directly under the cap. 	
	(Figure B)





Giving the Plegridy injection:

- Your healthcare provider should show you or a caregiver how to prepare and inject the dose of Plegridy before the Plegridy prefilled syringe is used for the first time. Your healthcare provider should watch you inject the dose of Plegridy the first time the Plegridy prefilled syringe is used.
- Inject your Plegridy exactly as your healthcare provider has shown you.
- Plegridy is injected into the muscle (intramuscularly).
- Plegridy should be injected into the thigh (See Figure G).
- Change (rotate) your injection sites for each dose. **Do not** use the same injection site for each injection.
- **Do not** inject into an area of the body where the skin is irritated, reddened, bruised, infected or scarred in any way.



After the Plegridy injection:

- **Do not** recap the needle. Recapping the needle can lead to a needle stick injury.
- Put your used needles and syringes in a FDA-cleared sharps disposal container right away after use. **Do not** throw away (dispose of) loose needles and syringes in your household trash.
- If you do not have a FDA-cleared sharps disposal container, you may use a household container that is:

- o made of heavy-duty plastic,
- o can be closed with a tight-fitting puncture-resistant lid, without sharps being able to come out,
- o upright and stable during use,
- o leak-resistant, and
- o properly labeled to warn of hazardous waste inside the container.
- When your sharps disposal container is almost full, you will need to follow your community guidelines for the right way
 to dispose of your sharps disposal container. There may be state or local laws about how you should throw away
 used needles and syringes. For more information about safe sharps disposal, and for specific information about
 sharps disposal in the state that you live in, go to the FDA's website at: http://www.fda.gov/safesharpsdisposal
- **Do not** dispose of your used sharps disposal container in your household trash unless your community guidelines permit this. Do not recycle your used sharps disposal container.

Check your injection site:

• After 2 hours, check the injection site for redness, pain, itching, swelling, tenderness, a break in your skin that becomes blue and black, or drains fluid. If you have a skin reaction and it does not clear up in a few days, contact your healthcare provider.

General information about the safe and effective use of Plegridy

- Always use a new Plegridy prefilled syringe and needle for each injection. **Do not** re-use your Plegridy prefilled syringe or needles.
- Do not share your Plegridy prefilled syringe or needles.

Manufactured by: Biogen Inc. Cambridge, MA, 02142, USA U.S. License # 1697 ©Biogen Inc. [2021]. All rights reserved. 1-800-456-2255

This Instructions for Use has been approved by the U.S. Food and Drug Administration.

Issued: 1/2021 54927-01

Instructions for Use

PLEGRIDY[®] (PLEGG-rih-dee)

(peginterferon beta-1a)

injection for intramuscular use

Titration Kit for use with the PLEGRIDY intramuscular Single-Dose Prefilled Syringe Only

Read this Instructions for Use before you start using Plegridy and each time you get a refill. There may be new information. This information does not take the place of talking to your healthcare provider about your medical condition or your treatment.

Important information: The tip of the cap of the Plegridy prefilled syringe is made of natural rubber latex. Tell your healthcare provider if you are allergic to rubber or latex.

Note:

- Before you use your Plegridy prefilled syringe for the first time, your healthcare provider should show you or your caregiver how to prepare and inject your Plegridy prefilled syringe the right way.
- Each Plegridy prefilled syringe can be used 1 time only. Do not share your Plegridy prefilled syringe with anyone else. By sharing the needle, you may give an infection to them or get an infection from them.
- Do not use more than 1 Plegridy prefilled syringe every 14 days.

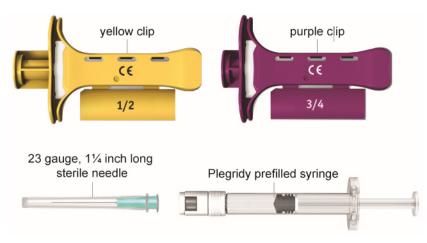
How should I store Plegridy?

- Store Plegridy in the refrigerator between 36°F to 46°F (2°C to 8°C).
- If a refrigerator is not available, Plegridy may be stored at room temperature up to 77°F (25°C) for a total of 30 days.
 You can store your Plegridy prefilled syringes at room temperature and then put it back in the refrigerator.
- Do not freeze Plegridy. Do not use Plegridy that has been frozen.
- Store Plegridy in the original carton to protect it from light.

Keep the Plegridy Titration Kit, the Plegridy prefilled syringe, and all medicines out of the reach of children.

Supplies you will need for the Plegridy injection:

- 1 Plegridy Titration Kit that contains:
 - o 1 yellow clip
 - o 1 purple clip
- 1 Plegridy Administration Dose Pack that contains:
 - o 1 Plegridy prefilled syringe
 - 23 gauge, 1¼ inch long sterile needle



Additional supplies not included in your Plegridy Titration Kit and Plegridy Administration Dose Pack:

- 1 alcohol wipe
- 1 gauze pad
- 1 adhesive bandage
- a sharps disposal container for throwing away used syringes and needles. See "After the Plegridy injection" at the end of these instructions.

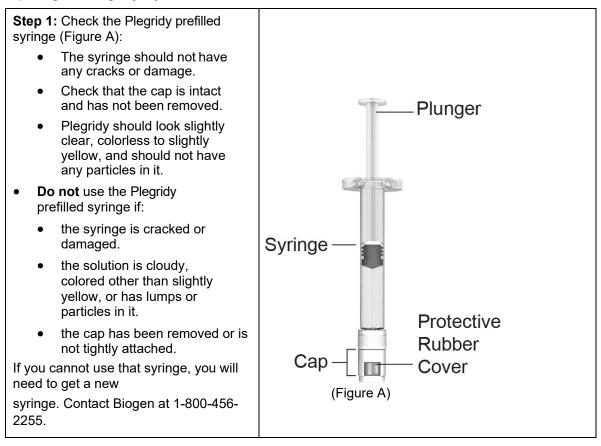


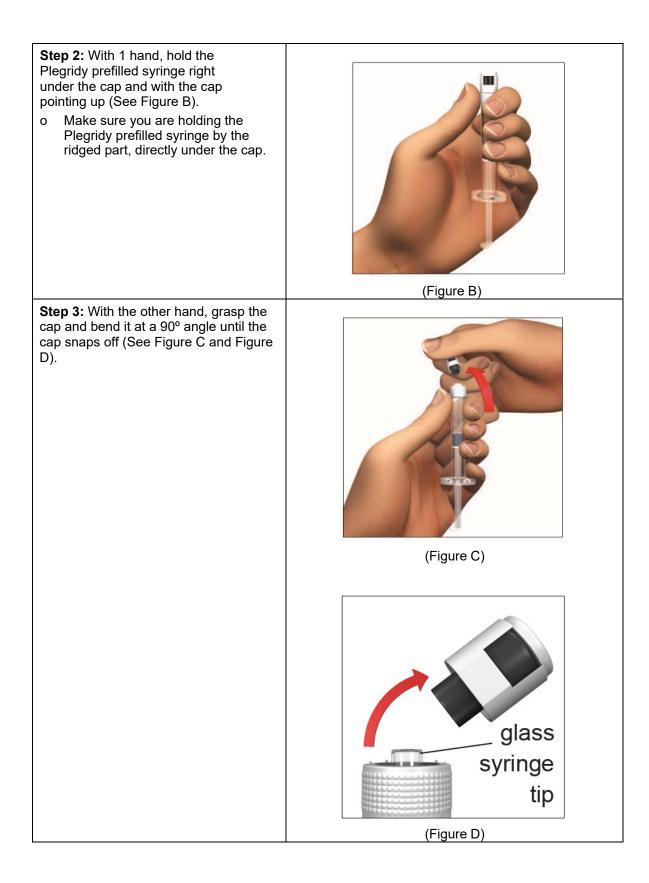
Preparing the Plegridy Prefilled Syringe:

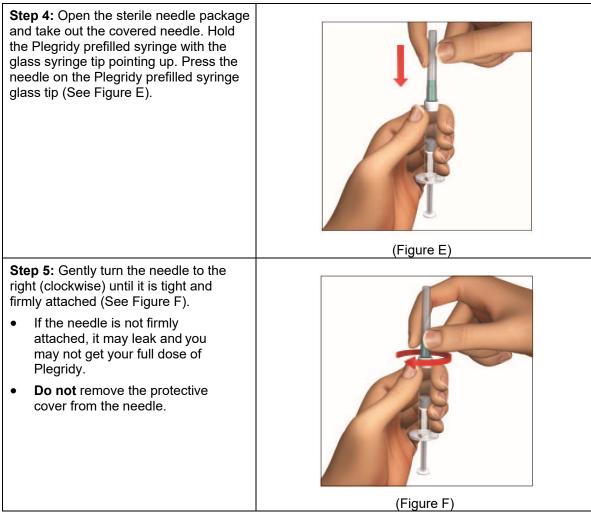
- Find a well-lit, clean, flat work surface like a table and collect all the supplies youwill need to give yourself or receive an injection.
- Take 1 Plegridy Administration Dose Pack out of the refrigerator and let it come to room temperature for about 30 minutes. **Do not** use external heat sources such as hot water to warm the Plegridy prefilled syringe.
- Check the expiration date printed on the Plegridy prefilled syringe, Plegridy prefilled syringe Administration Dose Package carton, and the outer carton. **Do not** use the Plegridy prefilled syringe past the expiration date.
- Wash your hands with soap and water.

Identifying parts of the Plegridy prefilled syringe (See Figure A).

Preparing the Plegridy injection:







Using the Plegridy prefilled syringe with the Plegridy Titration Kit:

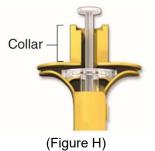
- You must prepare the Plegridy prefilled syringe and needle before you put it into the Plegridy titration clip. Follow Step 1 to Step 5 above to prepare the Plegridy prefilled syringe.
- Your Plegridy dose may be titrated over 2 doses by using the Plegridy prefilled syringe with the Plegridy Titration Kit.
 - Dose 1 (Day 1): ¹/₂ dose (yellow clip)
 - Dose 2 (Day 15): ³/₄ dose (purple clip)
 - Dose 3 (Day 29): a full dose (no clip needed)
- The 2 Plegridy titration clips are for single-use only with the Plegridy prefilled syringe. **Do not** re-use the Plegridy prefilled syringe or Plegridy titration clips.

1/2 Dose 3/4 Dose Dose 1 1/2 Dose 2 3/4 Dose 1/2 Dose 1/2 Dose

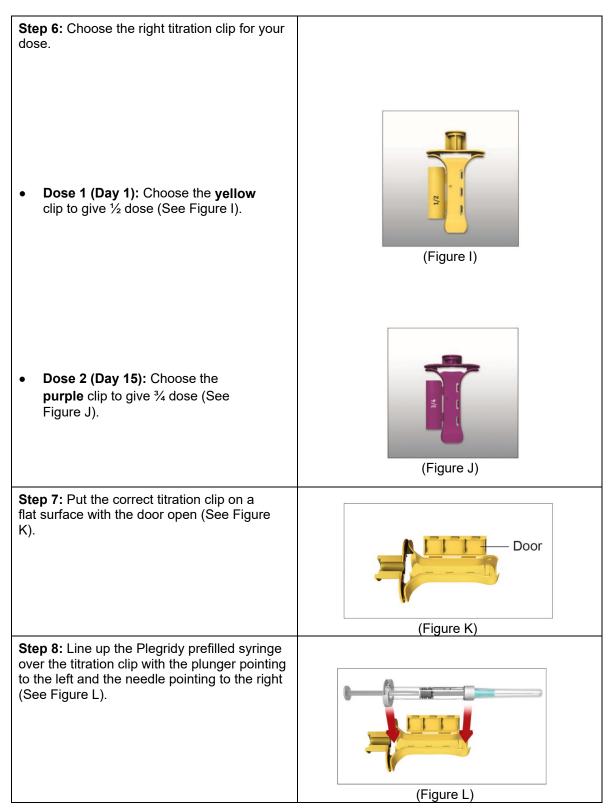
Identifying the parts of Plegridy Titration Kit (See Figure G):

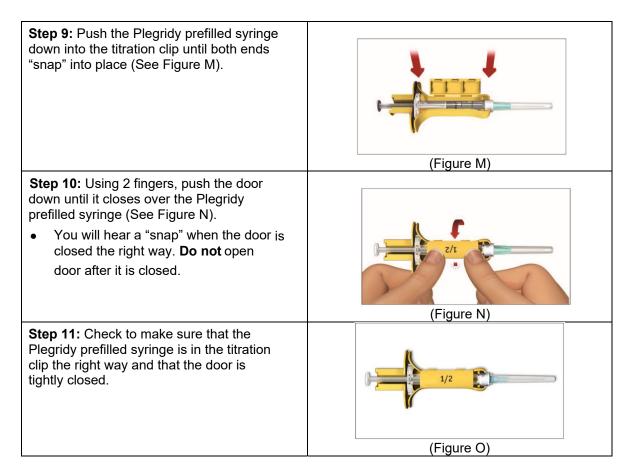


• The Plegridy titration clip has a "collar" on top that will stop the syringe from injecting a full dose (See Figure H). The "collar" is to make sure that you receive the correct dose.



Attaching the Plegridy titration clip:





Giving the Plegridy injection:

- Your healthcare provider should show you or a caregiver how to prepare and inject the dose of Plegridy before the Plegridy prefilled syringe is used for the first time. Your healthcare provider should watch you inject the dose of Plegridy the first time the Plegridy prefilled syringe is used.
- Inject your Plegridy exactly as your healthcare provider has shown you.
- Plegridy is injected into the muscle (intramuscularly).
- Plegridy should be injected into the thigh (See Figure P).
- Change (rotate) your injection sites for each dose. **Do not** use the same injection site for each injection.
- **Do not** inject into an area of the body where the skin is irritated, reddened, bruised, infected or scarred in any way.

 Step 12: Choose your left or right thigh and wipe the skin with an alcohol wipe (See Figure P). Let the injection site dry before injecting the dose. Do not touch this area again before giving the injection. 	(Figure P)
Step 13: Pull the protective cover straight off the needle (See Figure Q). Do not twist the cover off.	(Figure Q)
Step 14: With 1 hand, stretch the skin out around the injection site. With the other hand, hold the syringe like a pencil. Use a quick dart-like motion and insert the needle at a 90° angle, through the skin and into the muscle (See Figure R). After the needle is in, let go of the skin.	(Figure R)
Step 15: Slowly push the plunger all the way down until it touches the collar (See Figure S).	(Figure S)
 Step 16: Pull the needle out of the skin (See Figure T). Press down on the injection site with the gauze pad for a few seconds or rub gently in a circular motion. If you see blood after you press the injection site for a few seconds, wipe it off with the gauze pad and apply an adhesive bandage. 	(Figure T)

After the Plegridy injection:

- **Do not** recap the needle. Recapping the needle can lead to a needle stick injury.
- Put your used needles and syringes in a FDA-cleared sharps disposal container right away after use. Do not throw away (dispose of) loose needles and syringes in your household trash.
- If you do not have a FDA-cleared sharps disposal container, you may use a household container that is:
 - o made of heavy-duty plastic,
 - o can be closed with a tight-fitting puncture-resistant lid, without sharps being able to come out,
 - o upright and stable during use,
 - o leak-resistant, and
 - o properly labeled to warn of hazardous waste inside the container.
- When your sharps disposal container is almost full, you will need to follow your community guidelines for the right way to dispose of your sharps disposal container. There may be state or local laws about how you should throw away used needles and syringes. For more information about safe sharps disposal, and for specific information about sharps disposal in the state that you live in, go to the FDA's website at: http://www.fda.gov/safesharpsdisposal
- **Do not** dispose of your used sharps disposal container in your household trash unless your community guidelines permit this. Do not recycle your used sharps disposal container.

Check the injection site:

• After 2 hours, check the injection site for redness, pain, itching, swelling, tenderness, a break in your skin that becomes blue and black, or drains fluid. If you have a skin reaction and it does not clear up in a few days, contact your healthcare provider.

General information about the safe and effective use of Plegridy

- Always use a new Plegridy prefilled syringe, titration clip, and needle. **Do not** re-use your Plegridy prefilled syringe, titration clip, or needle.
- **Do not** share your Plegridy prefilled syringe, titration clip, or needle.
- You can use the table below to keep track of your injections.

Day	Dose	Use Titration Clip	Date/Time
Day 1	1/2 Dose	Yellow	
Day 15	3/4 Dose	Purple	
Day 29	Full Dose	None	

Manufactured for: Biogen Inc. Cambridge, MA 02142 USA ©2021 Biogen Inc. All rights reserved. 1-800-456-2255 This Instructions for Use has been approved by the U.S. Food and Drug Administration. Revised: 1/2021 54930-01